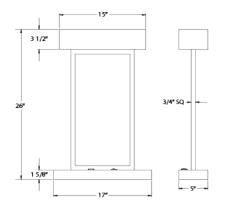
# TABLE LAMPS









### DIMENSIONS:

H: 26" D: 5" W: 17"

### FINISH SHOWN:

BN Brushed Nickel

### SHADE MATERIAL SHOWN:

BN Brushed Nickel

### SHADE SIZE:

H: 3 1/2" D: 5" W: 15"

### SWITCH:

On/Off Rocker Switch at Base

### ADDITIONAL FEATURES:

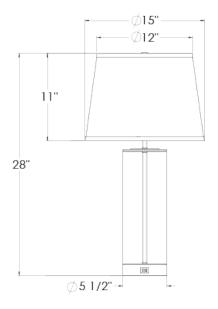
1 Convenience Outlet

### LAMPING:









### DIMENSIONS:

H: 28" Dia: 15"

FINISH SHOWN:

BN Black Nickel

### ALSO AVAILABLE IN:

AGB Aged Brass

### SHADE MATERIAL SHOWN:

Black Shantung Linen

SHADE SIZE:

H: 11" Dia: 15"

SWITCH:

On/Off Rocker Switch

### LAMPING:

(1) Medium Base Socket, for LED A Style

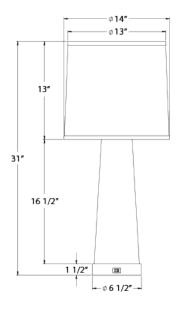
Bulb or Self-Ballasted CFL











### DIMENSIONS:

H: 31" Dia: 14"

FINISH SHOWN:

PN Polished Nickel

### SHADE MATERIAL SHOWN:

CD Ivory Linen

SHADE SIZE:

H: 13" Dia: 14"

SWITCH:

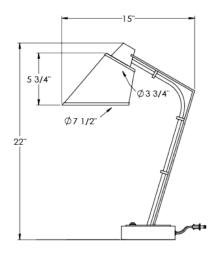
On/Off Rocker Switch

### LAMPING:









### DIMENSIONS:

H: 22" D: 15" W: 7 1/2"

### FINISH SHOWN:

Powder Coated Gloss Black

### SHADE MATERIAL SHOWN:

CD Ivory Linen

SHADE SIZE:

H: 5 3/4" Dia: 7 1/2"

SWITCH:

On/Off Rocker Switch

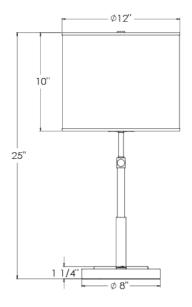
### LAMPING:











### DIMENSIONS:

H: 25" Dia: 12"

FINISH SHOWN:

Powder Coated Gloss Black

### SHADE MATERIAL SHOWN:

Natural Linen

SHADE SIZE:

H: 10" Dia: 12"

SWITCH:

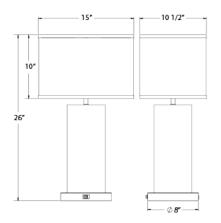
On/Off Rocker Switch

### LAMPING:









### DIMENSIONS:

H: 26" D: 10 1/2" W: 15"

FINISH SHOWN:

DORBZ Dark Oil Rubbed Bronze

### SHADE MATERIAL SHOWN:

Linda Cream Linen SHADE SIZE:

H: 10 " D: 10 1/2" W: 15 "

SWITCH:

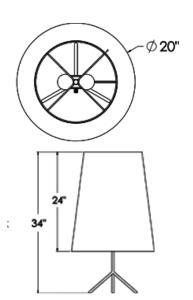
On/Off Rocker Switch at Base

### LAMPING:









### DIMENSIONS:

H: 34" Dia: 20"

### FINISH SHOWN:

BS Brushed Stainless Steel

### SHADE MATERIAL SHOWN:

Hardback CD Ivory

SWITCH:

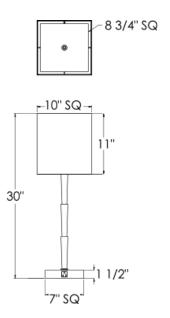
On/Off Rotary Switch

### LAMPING:









### DIMENSIONS:

H: 30" D: 10" W: 10"

### FINISH SHOWN:

SN Satin Nickel

### SHADE MATERIAL SHOWN:

CD Ivory with an Opal Matte Acrylic Top Diffuser

### SHADE SIZE:

H: 11" D: 10" W: 10"

### SWITCH:

On/Off Rocker Switch

1 Convenience Outlet

### LAMPING:

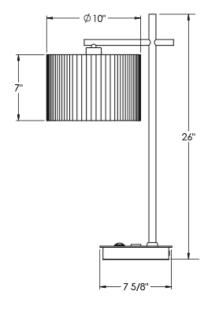
(1) GU24 Base Socket, for LED A Style Bulb

or Self-Ballasted CFL









### DIMENSIONS:

H: 26" D: 14" W: 10"

FINISH SHOWN:

BN Brushed Nickel

### SHADE MATERIAL SHOWN:

Micro Pleated Off White Silk Pongee with an Opal Matte Acrylic Top Diffuser

### SHADE SIZE:

H: 7" Dia: 10"

SWITCH:

On/Off Rocker Switch at Base

#### ADDITIONAL FEATURES:

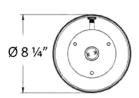
2 Convenience Outlets

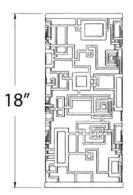
### LAMPING:











### DIMENSIONS:

H: 18 " Dia: 8 1/4"

### FINISH SHOWN:

PDBZ Powder Coated Bronze

### SHADE MATERIAL SHOWN:

Glossy Opal Acrylic SHADE SIZE:

H: 18 " Dia: 8"

### SWITCH:

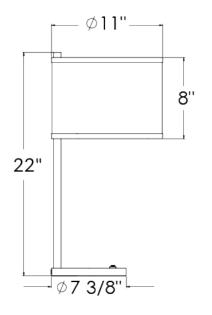
On/Off In-Line Rocker Switch

### LAMPING:









### DIMENSIONS:

H: 22" Dia: 11"

FINISH SHOWN:

BN Brushed Nickel

### SHADE MATERIAL SHOWN:

Sandstone White Linen

SHADE SIZE:

H: 8" Dia: 11"

SWITCH:

On/Off Turn Knob at Socket

### LAMPING:

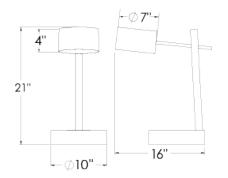
(1) Medium Base Socket, for LED A Style

Bulb or Self-Ballasted CFL









### DIMENSIONS:

H: 21" D: 16" W: 10"

### FINISH SHOWN:

Wh Powder Coated White

### SHADE MATERIAL SHOWN:

Metal

### SHADE SIZE:

H: 4" Dia: 7"

SWITCH:

On/Off Rocker Switch

### ADDITIONAL FEATURES:

2 Convenience Outlets

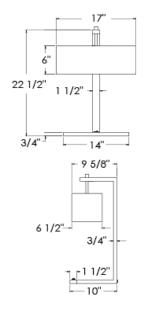
2 USB Ports

### LAMPING:









### DIMENSIONS:

H: 22 1/2 " D: 9 5/8 " W: 17 "

### FINISH SHOWN:

PDBZ Powder Coated Bronze

### SHADE MATERIAL SHOWN:

Brussels Cream Linen with an Opal Matte Acrylic Top Diffuser

### SHADE SIZE:

H: 6" D: 5 " W: 17 "

### SWITCH:

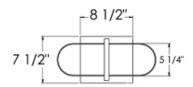
On/Off Rocker Switch

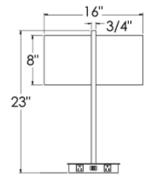
### LAMPING:











### DIMENSIONS:

H: 23" D: 7 1/2" W: 16"

### FINISH SHOWN:

PC Polished Chrome

Powder Coated Flat Black

### SHADE MATERIAL SHOWN:

Ivory Acrylic Shade

SHADE SIZE:

H: 8" D: 5 1/4" W: 16"

### SWITCH:

On/Off Rocker Switch

2 Convenience Outlets

### LAMPING:

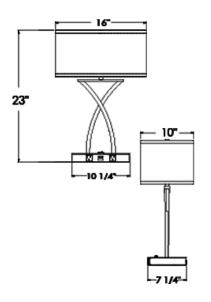
(2) Medium Base Socket, for LED A Style

Bulb or Self-Ballasted CFL









### DIMENSIONS:

H: 23" D: 7 1/4" W: 10 1/4"

### FINISH SHOWN:

PC Polished Chrome

### SHADE MATERIAL SHOWN:

Hardback CD Ivory SHADE SIZE:

H: 8" D: 10" W: 16"

### SWITCH:

On/Off Rocker Switch

### ADDITIONAL FEATURES:

2 Convenience Outlets

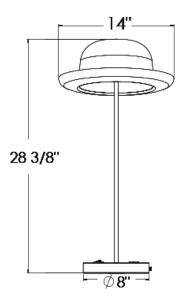
1 USB Port

### LAMPING:









### DIMENSIONS:

H: 28 3/8" Dia: 8"

FINISH SHOWN:

Textured Black

SHADE MATERIAL SHOWN:

Textured Black SWITCH:

On/Off Rocker Switch

ADDITIONAL FEATURES:

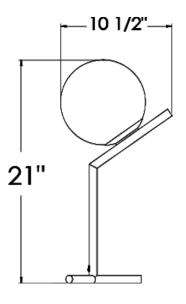
1 USB Port

LAMPING:









### DIMENSIONS:

H: 21" D: 10 1/2" W: 9"

FINISH SHOWN:

ANTB Antique Brass

### SHADE MATERIAL SHOWN:

Opal Matte Acrylic

### SWITCH:

On/Off Rocker Switch

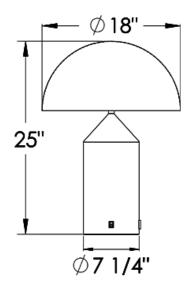
### LAMPING:



# Scott

# MODEL 4039-M1





### DIMENSIONS:

H: 25" Dia: 18"

### FINISH SHOWN:

Custom Brushed Brass

### SWITCH:

On/Off Rocker Switch

### ADDITIONAL FEATURES:

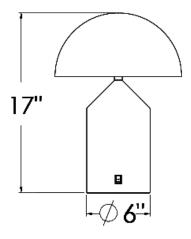
1 Convenience Outlet

### LAMPING:









DIMENSIONS:

H: 17" Dia: 6"

FINISH SHOWN:

BB Brushed Brass

SHADE MATERIAL SHOWN:

BB Brushed Brass

PDSN Powder Coated Satin Nickel

SHADE SIZE:

H: 6" Dia: 12"

SWITCH:

On/Off Rocker Switch

LAMPING:

(2) Medium Base Socket, for LED A Style

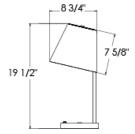
Bulb or Self-Ballasted CFL











### DIMENSIONS:

H: 19 1/2" Dia: 8 3/4"

### FINISH SHOWN:

Wh Powder Coated White

SN Satin Nickel

### SHADE MATERIAL SHOWN:

Opal Matte Acrylic

### SWITCH:

On/Off Rocker Switch

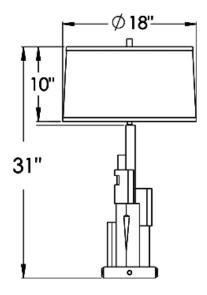
1 USB Port

### LAMPING:









### DIMENSIONS:

H: 31" Dia: 18"

### FINISH SHOWN:

AP Antique Pewter

### SHADE MATERIAL SHOWN:

Hardback CD Ivory SHADE SIZE:

H: 10" Dia: 18"

SWITCH: Full Range Dimmer

### ADDITIONAL FEATURES:

2 Convenience Outlets

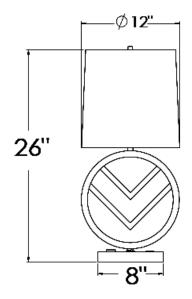
2 USB Ports

### LAMPING:









### DIMENSIONS:

H: 26" D: 8" W: 8"

FINISH SHOWN:

SC Satin Chrome

### SHADE MATERIAL SHOWN:

Linda Cream Hardback SHADE SIZE:

H: 12" Dia: 12"

SWITCH:

On/Off Rocker Switch

### ADDITIONAL FEATURES:

1 Convenience Outlet

1 USB Port

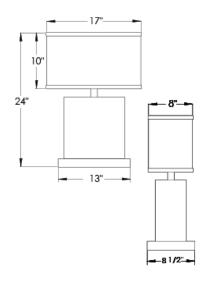
### LAMPING:



# Scott

# **MODEL 4109-MOD1**





### DIMENSIONS:

H: 24" D: 8" W: 13"

FINISH SHOWN:

SN Satin Nickel

### SHADE MATERIAL SHOWN:

SN Satin Nickel

### SHADE SIZE:

H: 10" D: 8" W: 17"

### SWITCH:

On/Off Rocker Switch

### ADDITIONAL FEATURES:

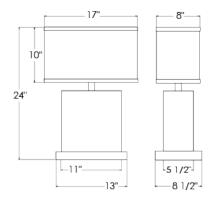
1 Convenience Outlet

### LAMPING:









DIMENSIONS:

H: 24" D: 8" W: 17"

FINISH SHOWN:

PC Polished Chrome

SHADE MATERIAL SHOWN:

CD Ivory

SHADE SIZE:

H: 10" D: 8" W: 17"

SWITCH:

On/Off Rocker Switch

ADDITIONAL FEATURES:

1 Convenience Outlet

LAMPING:

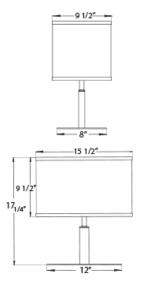
(1) Medium Base Socket, for LED A Style

Bulb or Self-Ballasted CFL









### DIMENSIONS:

H: 17 1/4" D: 9 1/2" W: 15 1/2"

### FINISH SHOWN:

PC Polished Chrome

### SHADE MATERIAL SHOWN:

Beige Linen with an Opal Matte Acrylic Top Diffuser

### SHADE SIZE:

H: 9 1/2" D: 9 1/2" W: 15 1/2"

### SWITCH:

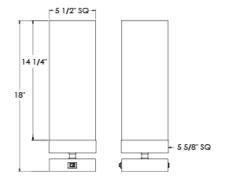
Rotary Dimmer Switch at Socket

### LAMPING:









### DIMENSIONS:

H: 18" D: 5 5/8" W: 5 5/8"

### FINISH SHOWN:

SN Satin Nickel

### SHADE MATERIAL SHOWN:

CD Ivory Linen with an Opal Matte Acrylic Top Diffuser

### SHADE SIZE:

H: 14 1/4" D: 5 1/2" W: 5 1/2"

### SWITCH:

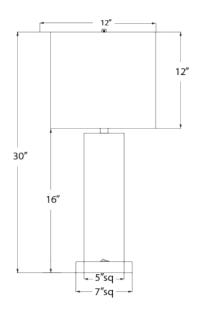
On/Off Rocker Switch

### LAMPING:









### DIMENSIONS:

H: 30" D: 12" W: 12"

FINISH SHOWN:

BN Brushed Nickel

### SHADE MATERIAL SHOWN:

Sandstone White Linen

SHADE SIZE:

H: 12" D: 12" W: 12"

SWITCH:

On/Off Rocker Switch at Base

### LAMPING:

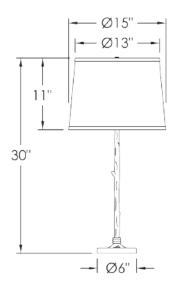
(1) Medium Base Socket, for LED A Style

Bulb or Self-Ballasted CFL









### DIMENSIONS:

H: 30" Dia: 13"

FINISH SHOWN:

 $\boldsymbol{BZ} \; Bronze$ 

### SHADE MATERIAL SHOWN:

CD Ivory Linen

SHADE SIZE:

H: 11" Dia: 13"

SWITCH:

On/Off Rocker Switch at Base

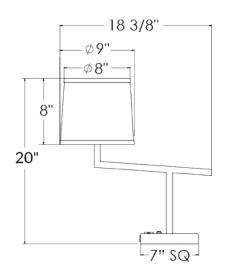
LAMPING:











### DIMENSIONS:

H: 20" D: 9" W: 18 3/8"

FINISH SHOWN:

BN Brushed Nickel

### SHADE MATERIAL SHOWN:

CD Ivory Linen

SHADE SIZE:

H: 8" Dia: 9"

SWITCH:

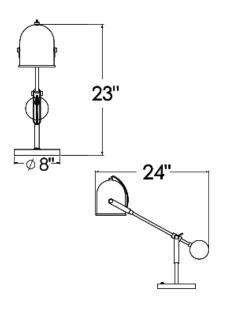
On/Off Rocker Switch at Base

### LAMPING:









### DIMENSIONS:

H: 23" Dia: 8"

### FINISH SHOWN:

PN Polished Nickel

### SHADE SIZE:

H: 7 1/2" Dia: 6"

### SWITCH:

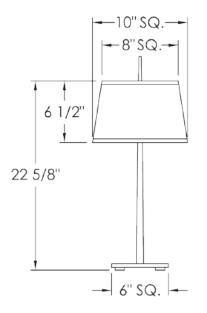
On/Off Rocker Switch

### LAMPING:









### DIMENSIONS:

H: 22 5/8" D: 10" W: 10"

FINISH SHOWN:

ORBZ Oil Rubbed Bronze

### SHADE MATERIAL SHOWN:

Beige Linen

SHADE SIZE:

H: 6 1/2" D: 10" W: 10"

SWITCH:

On/Off In-Line Rocker Switch

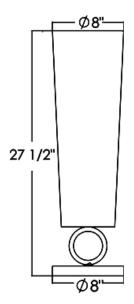
### LAMPING:











DIMENSIONS:

H: 27 1/2" Dia: 8"

FINISH SHOWN:

BN Brushed Nickel

SHADE MATERIAL SHOWN:

Off White Linen

SHADE SIZE:

H: 27 1/2" Dia: 8"

SWITCH:

On/Off Rocker Switch at Base

LAMPING:

(1) Medium Base Socket, for LED A Style

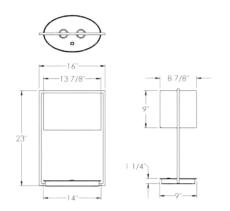
Bulb or Self-Ballasted CFL











DIMENSIONS:

H: 23" D: 8 7/8" W: 16"

FINISH SHOWN:

BN Brushed Nickel

SHADE MATERIAL SHOWN:

CD Ivory Linen SHADE SIZE:

H: 9" D: 8 7/8" W: 13 7/8"

SWITCH:

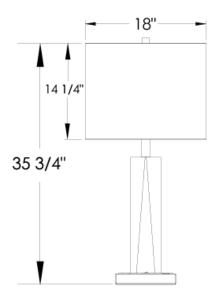
3-Position Rocker Switch

LAMPING:









### DIMENSIONS:

H: 35 3/4" D: 9" W: 18"

FINISH SHOWN:

PN Polished Nickel

### SHADE MATERIAL SHOWN:

Linda Cream Linen

SHADE SIZE:

H: 14 1/4" D: 9" W: 18"

SWITCH:

On/Off Rocker Switch

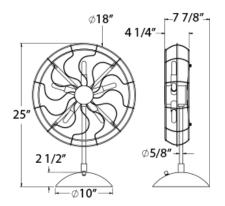
### LAMPING:











### DIMENSIONS:

H: 25 " D: 7 7/8" W: 18 "

### FINISH SHOWN:

**PDMB** Powder Coated Matte Black

### SWITCH:

Full Range Dimmer

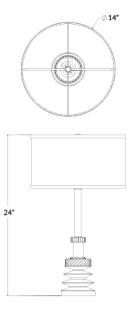
### LAMPING:

(5) Candelabra Base (E12) Socket for 9 Watt LED









# DIMENSIONS:

H: 24" Dia: 14"

FINISH SHOWN:

BZ Bronze

#### SHADE MATERIAL SHOWN:

CD Ivory Linen

SHADE SIZE:

H: 8" Dia: 14"

SWITCH:

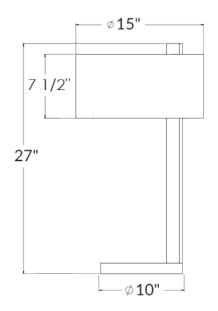
Rotary Dimmer Switch at Socket

LAMPING:









# DIMENSIONS:

H: 27" Dia: 15"

FINISH SHOWN:

BM Blackened Metal

#### SHADE MATERIAL SHOWN:

Linda Cream Linen

SHADE SIZE:

H: 7 1/2" Dia: 15"

SWITCH:

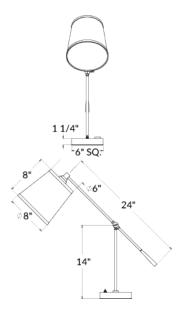
On/Off Micro Rocker Switch

#### LAMPING:









# DIMENSIONS:

H: 26" D: 24" W: 8"

FINISH SHOWN:

Brussels Cream

SHADE MATERIAL SHOWN:

CD Ivory

SHADE SIZE:

H: 8" Dia: 8"

SWITCH:

On/Off Push Button

ADDITIONAL FEATURES:

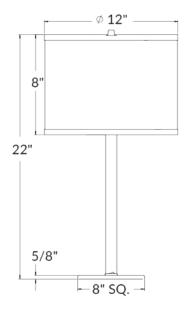
1 Convenience Outlet

#### LAMPING:









# DIMENSIONS:

H: 22" Dia: 12"

FINISH SHOWN:

PN Polished Nickel

#### SHADE MATERIAL SHOWN:

White Parchment

SHADE SIZE:

H: 8" Dia: 12"

SWITCH:

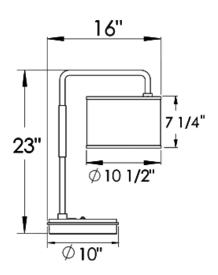
On/Off Switch at Socket

# LAMPING:









# DIMENSIONS:

H: 23" Dia: 10 1/2"

#### FINISH SHOWN:

SBSatin Blackened Bronze

Wh Powder Coated White

# SHADE MATERIAL SHOWN:

Hardback Canvas White Linen

SHADE SIZE:

H: 7 1/4" Dia: 10 1/2"

# SWITCH:

On/Off Rocker Switch

# ADDITIONAL FEATURES:

2 USB Ports

2 Convenience Outlets

#### LAMPING:

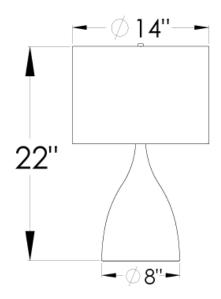
(1) Medium Base Socket, for LED A Style











H: 22" Dia: 14"

FINISH SHOWN:

Bengal White

#### SHADE MATERIAL SHOWN:

Canvas White Linen

SHADE SIZE:

H: 10" Dia: 14"

SWITCH:

Full Range Dimmer

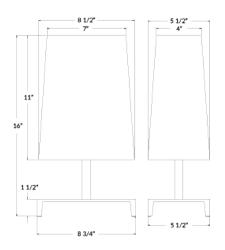
# LAMPING:











H: 16" D: 5 1/2" W: 8 3/4"

FINISH SHOWN:

 $\boldsymbol{BZ} \; Bronze$ 

#### SHADE MATERIAL SHOWN:

CD Ivory

SHADE SIZE:

H: 11" D: 5 1/2" W: 8 1/2"

SWITCH:

On/Off Rocker Switch at Socket

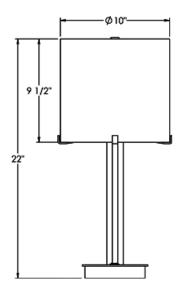
LAMPING:











H: 22" Dia: 10"

FINISH SHOWN:

PB Polished Brass

#### SHADE MATERIAL SHOWN:

CD Ivory Linen

SHADE SIZE:

H: 9 1/2" Dia: 10"

SWITCH:

3-Way Rocker Switch

LAMPING:

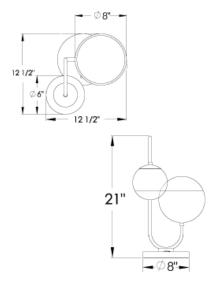
(2) GU24 Base Socket, for LED A Style Bulb

or Self-Ballasted CFL









# DIMENSIONS:

H: 21" D: 12 1/2" W: 12 1/2"

# FINISH SHOWN:

Plated Custom Gunmetal

#### SHADE MATERIAL SHOWN:

Clear Glass Top

White Sandblasted Glass

# SHADE SIZE:

H: 8" Dia: 8"

#### SWITCH:

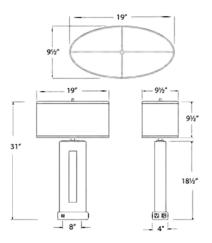
3-Position Rocker Switch

#### LAMPING:









# DIMENSIONS:

H: 31" D: 9 1/2" W: 19"

# FINISH SHOWN:

ORBZ Oil Rubbed Bronze

#### SHADE MATERIAL SHOWN:

Taupe Sandstone

SHADE SIZE:

H: 9 1/2" D: 9 1/2" W: 19"

# SWITCH:

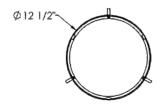
3-Way Rocker Switch

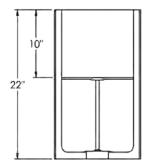
#### LAMPING:











DIMENSIONS:

H: 22" Dia: 12 1/2"

FINISH SHOWN:

BCH Brushed Chrome

SHADE MATERIAL SHOWN:

CD Ivory Linen SHADE SIZE:

H: 10" Dia: 12 1/2"

SWITCH:

On/Off Rocker Switch at Base

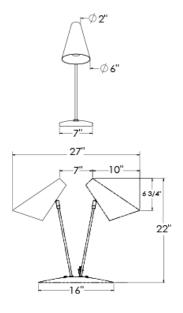
LAMPING:











H: 22" D: 27" W: 7"

# FINISH SHOWN:

Wh Powder Coated White

#### SHADE MATERIAL SHOWN:

Metal

#### SHADE SIZE:

H: 10" Dia: 6"

# SWITCH:

2 On/Off Rockers at Base

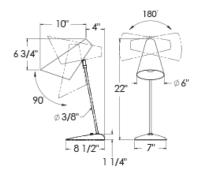
#### LAMPING:











H: 22 " D: 14" W: 7"

# FINISH SHOWN:

Wh Powder Coated White

#### SHADE SIZE:

H: 10 " Dia: 6 "

# SWITCH:

On/Off Rocker Switch at Base

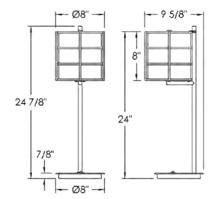
# LAMPING:











H: 24 7/8" D: 9 5/8" W: 8"

#### FINISH SHOWN:

BN Brushed Nickel

#### SHADE MATERIAL SHOWN:

Opal Matte Acrylic

#### SWITCH:

On/Off Rocker Switch at Base

#### ADDITIONAL FEATURES:

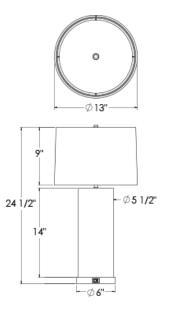
2 Convenience Outlets

#### LAMPING:









DIMENSIONS:

H: 24 1/2" Dia: 13"

FINISH SHOWN:

BN Brushed Nickel

Clear Amber Glass with Texture

SHADE MATERIAL SHOWN:

CD Ivory

SHADE SIZE:

H: 9" Dia: 13"

SWITCH:

On/Off Rocker Switch at Base

LAMPING:

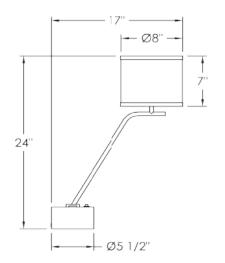
(1) Medium Base Socket, for LED A Style











H: 24" Dia: 8"

# FINISH SHOWN:

Satin Stainless Steel

#### SHADE MATERIAL SHOWN:

Linda Cream Linen SHADE SIZE:

H: 7" Dia: 8"

SWITCH:

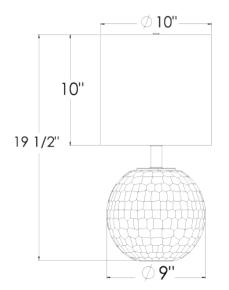
On/Off Rocker Switch at Base

# LAMPING:









# DIMENSIONS:

H: 19 1/2" Dia: 10"

# FINISH SHOWN:

JG Juniper Green

#### SHADE MATERIAL SHOWN:

CD Ivory Linen

SHADE SIZE:

H: 10" Dia: 10"

# SWITCH:

On/Off Rocker Switch Below Socket

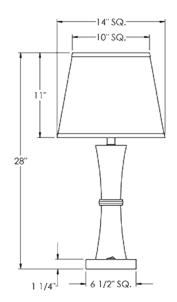
#### LAMPING:











H: 28" D: 14" W: 14"

FINISH SHOWN:

ORBZ Oil Rubbed Bronze

#### SHADE MATERIAL SHOWN:

CD Ivory Linen

SHADE SIZE:

H: 11" D: 14" W: 14"

SWITCH:

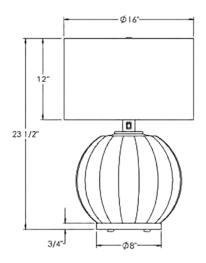
On/Off Rocker Switch at Base

#### LAMPING:









# DIMENSIONS:

H: 23 1/2" Dia: 16"

#### FINISH SHOWN:

SN Satin Nickel

Smoke Grey Glass

# SHADE MATERIAL SHOWN:

Linda Black Linen

SHADE SIZE:

H: 12" Dia: 16"

SWITCH:

3-Way Rocker Switch

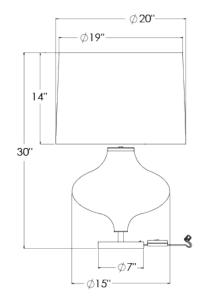
# LAMPING:











# DIMENSIONS:

H: 30" Dia: 20"

FINISH SHOWN:

GG Green Glass

#### SHADE MATERIAL SHOWN:

Linda Cream Linen

SHADE SIZE:

H: 14" Dia: 20"

SWITCH:

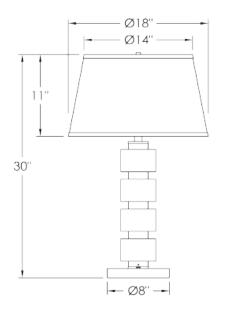
White In-Line Dimmer

#### LAMPING:









# DIMENSIONS:

H: 30" Dia: 18"

FINISH SHOWN:

DW Dark Walnut

#### SHADE MATERIAL SHOWN:

CD Ivory Linen

SHADE SIZE:

H: 11" Dia: 18"

SWITCH:

On/Off Push Switch

#### ADDITIONAL FEATURES:

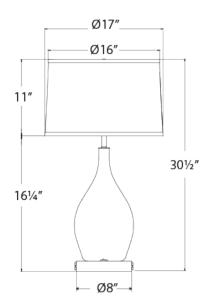
1 Convenience Outlet

#### LAMPING:









# DIMENSIONS:

H: 30 1/2" Dia: 17"

# FINISH SHOWN:

PC Polished Chrome

#### SHADE MATERIAL SHOWN:

Laura White Linen SHADE SIZE:

H: 11" Dia: 17"

#### SWITCH:

On/Off Rocker Switch at Base

#### ADDITIONAL FEATURES:

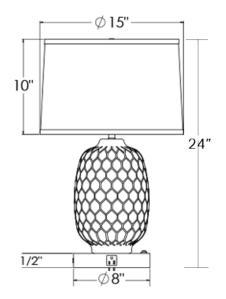
2 Convenience Outlets

#### LAMPING:









# DIMENSIONS:

H: 24" Dia: 15"

FINISH SHOWN:

PC Polished Chrome

#### SHADE MATERIAL SHOWN:

White Linen

SHADE SIZE:

H: 10" Dia: 15"

SWITCH:

On/Off Rocker Switch

2 Convenience Outlets

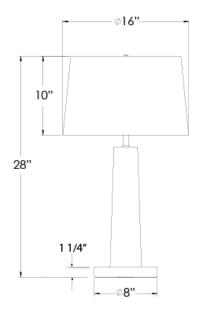
# LAMPING:

(1) Medium Base Socket, for LED A Style









# DIMENSIONS:

H: 28" Dia: 16"

# FINISH SHOWN:

ANTB Antique Brass

DW Dark Walnut

# SHADE MATERIAL SHOWN:

Ivory Linen with an Opal Matte Acrylic Top Diffuser

# SHADE SIZE:

H: 10" Dia: 16"

#### SWITCH:

On/Off Rocker Switch at Base

1 Convenience Outlet

1 USB Port

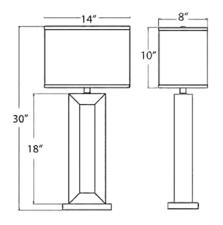
#### LAMPING:

(1) Medium Base Socket, for LED A Style









# DIMENSIONS:

H: 30" D: 8" W: 14"

FINISH SHOWN:

BS Brushed Stainless Steel

# SHADE MATERIAL SHOWN:

Canvas White Linen

SHADE SIZE:

H: 10" D: 8" W: 14"

SWITCH:

In-Line Rocker

# LAMPING:

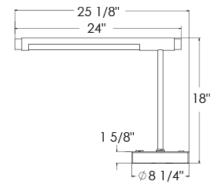
(1) Medium Base Socket, for LED A Style





# MODEL 4282-MOD3





# DIMENSIONS:

H: 18" D: 25 1/8" W: 8 1/4"

FINISH SHOWN:

SN Satin Nickel

#### SHADE MATERIAL SHOWN:

Opal Matte Acrylic

#### SWITCH:

On/Off Rocker Switch at Base

#### ADDITIONAL FEATURES:

1 Convenience Outlet

1 USB Port

Clear Crystal End Caps

# LAMPING:



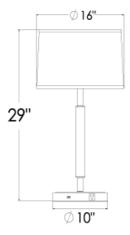
**L8-30K** 8 Watts, 3000K LED



# Scott

# MODEL 4285-N60-SN





# DIMENSIONS:

H: 29" Dia: 16"

# FINISH SHOWN:

PC Polished Chrome

Vinyl Wrapped Column

# SHADE MATERIAL SHOWN:

Canvas White Linen with an Opal Matte Acrylic Top Diffuser

#### SHADE SIZE:

H: 10" Dia: 16"

### SWITCH:

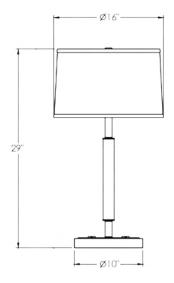
- 3 Way Rocker at Base
- 2 Convenience Outlets

#### LAMPING:









# DIMENSIONS:

H: 29" Dia: 16"

FINISH SHOWN:

PC Polished Chrome

#### SHADE MATERIAL SHOWN:

Canvas White Linen SHADE SIZE:

H: 10" Dia: 16"

SWITCH:

On/Off Rocker Switch at Base

#### ADDITIONAL FEATURES:

1 Convenience Outlet

1 USB Port

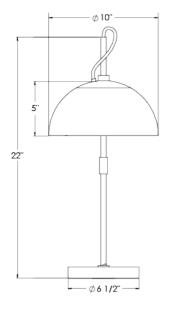
# LAMPING:











H: 22" Dia: 10"

FINISH SHOWN:

PC Polished Chrome

#### SHADE MATERIAL SHOWN:

Metal

SHADE SIZE:

H: 5" Dia: 10"

SWITCH:

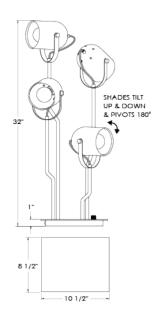
On/Off Rocker Switch at Base

#### LAMPING:









# DIMENSIONS:

H: 32" D: 8" W: 10 1/2"

# FINISH SHOWN:

PC Polished Chrome

### ALSO AVAILABLE IN:

ORBZ Oil Rubbed Bronze

# SHADE MATERIAL SHOWN:

Metal

# SHADE SIZE:

H: 6" Dia: 4 3/8"

#### SWITCH:

Rotary Dimmer at Base

#### LAMPING:

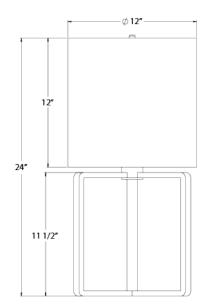
(4) Medium Base Socket, for LED A Style











H: 24" Dia: 12"

FINISH SHOWN:

ABZ Antique Bronze

SHADE MATERIAL SHOWN:

CD Ivory Linen

SHADE SIZE:

H: 12" Dia: 12"

SWITCH:

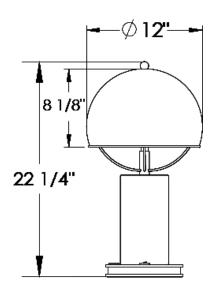
On/Off Micro Rocker Switch

LAMPING:









# DIMENSIONS:

H: 22 1/4" Dia: 12"

#### FINISH SHOWN:

SB Satin Brass

Faux White Marble

# SHADE MATERIAL SHOWN:

Opal Matte Acrylic

# SWITCH:

On/Off Rocker Switch

#### ADDITIONAL FEATURES:

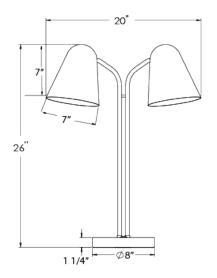
1 Convenience Outlet

#### LAMPING:









# DIMENSIONS:

H: 26" D: 8" W: 20"

# FINISH SHOWN:

ANTB Antique Brass

#### SHADE MATERIAL SHOWN:

Metal

#### SHADE SIZE:

H: 7" Dia: 7"

# SWITCH:

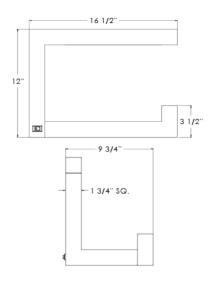
3-Way Rocker Switch

#### LAMPING:









# DIMENSIONS:

H: 12" D: 9 3/4" W: 16 1/2"

FINISH SHOWN:

SB Satin Brass

### ALSO AVAILABLE IN:

PDMB Powder Coated Matte Black

SHADE MATERIAL SHOWN:

Frosted Acrylic SWITCH:

On/Off Rocker Switch at Base

#### LAMPING:

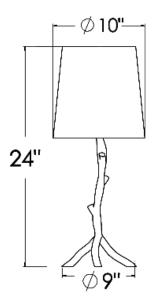


**L6-27K** 6 Watts, 2700K LED









# DIMENSIONS:

H: 24" Dia: 9"

FINISH SHOWN:

Brushed Bronze

#### SHADE MATERIAL SHOWN:

Hardback Brussels Cream Linen

SHADE SIZE:

H: 10" Dia: 10"

SWITCH:

On/Off Micro Rocker Switch

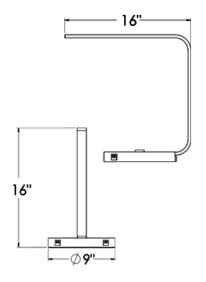
#### LAMPING:



# Scott

# MODEL 4321-M1





# DIMENSIONS:

H: 16" Dia: 9"

# FINISH SHOWN:

PDBL Powder Coated Black

Matte Black

# SWITCH:

On/Off Switch

# ADDITIONAL FEATURES:

1 Convenience Outlet

2 USB Ports

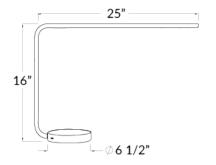
# LAMPING:

(1) **L8-30K** 8 Watts, 3000K LED









DIMENSIONS:

H: 16" D: 6 1/2" W: 25"

FINISH SHOWN:

PDBL Powder Coated Black

SHADE MATERIAL SHOWN:

Frosted Acrylic SWITCH:

Touch Activated

ADDITIONAL FEATURES:

1 USB Port

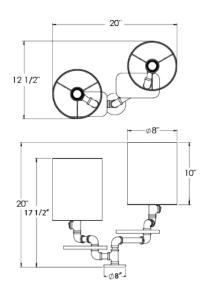
LAMPING:

**L8-30K** 8 Watts, 3000K LED









# DIMENSIONS:

H: 20" D: 12 1/2" W: 20"

# FINISH SHOWN:

 $\boldsymbol{BZ} \text{ Bronze}$ 

DSW Dark Stained Wood

# SHADE MATERIAL SHOWN:

Brussels Cream Linen

SHADE SIZE:

H: 10" Dia: 8"

#### SWITCH:

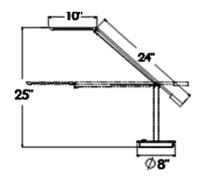
(2) Round On/Off Rocker Switch

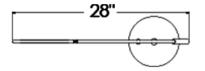
# LAMPING:











# DIMENSIONS:

H: 25" Dia: 8"

# FINISH SHOWN:

PDMB Powder Coated Matte Black

# SHADE MATERIAL SHOWN:

with an Opal Matte Acrylic Bottom Diffuser

# SWITCH:

Rotary Dimmer at Base

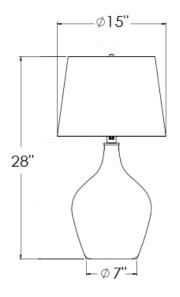
### LAMPING:

**L7-27K** 7 Watts, 2700K LED









# DIMENSIONS:

H: 28" Dia: 15"

# FINISH SHOWN:

PDBL Powder Coated Black

Cobalt Blue Glass Body

# SHADE MATERIAL SHOWN:

Linda Black Linen

SHADE SIZE:

H: 11" Dia: 15"

SWITCH:

On/Off Rocker Switch

# LAMPING:

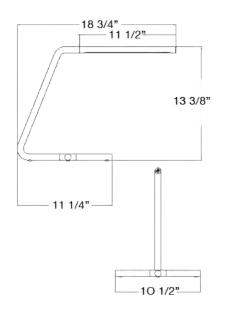
(1) Medium Base Socket, for LED A Style

Bulb or Self-Ballasted CFL









# DIMENSIONS:

H: 13 3/8" D: 18 3/4" W: 10 1/2"

# FINISH SHOWN:

Champagne Bronze

#### SHADE MATERIAL SHOWN:

White Frosted Acrylic Diffuser SWITCH:

Touch Activated

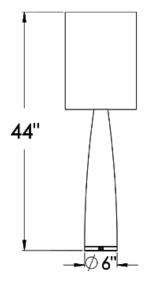
# LAMPING:

**L6-27K** 6 Watts, 2700K LED









# DIMENSIONS:

H: 44" Dia: 13 1/8"

# FINISH SHOWN:

Opal Matte Resin

PC Polished Chrome

# SHADE MATERIAL SHOWN:

Opal Matte Acrylic

with an Opal Matte Acrylic Top and Bottom Diffuser

#### SHADE SIZE:

H: 18" Dia: 13 1/8"

SWITCH:

On/Off Rocker Switch

# LAMPING:

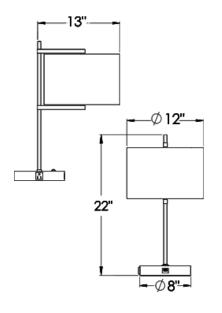
(2) Medium Base Socket, for LED A Style

Bulb or Self-Ballasted CFL









# DIMENSIONS:

H: 22" D: 16 3/4" W: 12"

# FINISH SHOWN:

PC Polished Chrome

#### SHADE MATERIAL SHOWN:

Hardback Laura White Linen

SHADE SIZE:

H: 8" Dia: 12"

SWITCH:

On/Off Rocker Switch

#### ADDITIONAL FEATURES:

2 Convenience Outlets

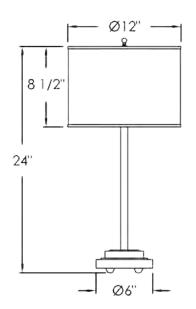
1 USB Port

# LAMPING:









# DIMENSIONS:

H: 24" Dia: 12"

FINISH SHOWN:

BS Brushed Stainless Steel

#### SHADE MATERIAL SHOWN:

Natural Woven Wood

SHADE SIZE:

H: 8 1/2" Dia: 12"

SWITCH:

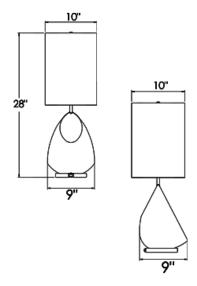
On/Off Switch at Socket

#### LAMPING:









DIMENSIONS:

H: 28" D: 9" W: 9"

FINISH SHOWN:

BB Brushed Brass

SHADE MATERIAL SHOWN:

Canvas White Linen

SHADE SIZE:

H: 14" D: 10" W: 10"

SWITCH:

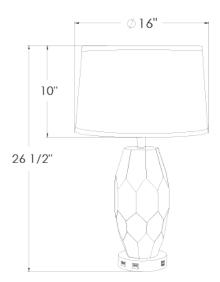
On/Off Rocker Switch

LAMPING:









# DIMENSIONS:

H: 10" Dia: 16"

# FINISH SHOWN:

Translucent Amber Resin

#### SHADE MATERIAL SHOWN:

CD Ivory Linen

SHADE SIZE:

H: 10" Dia: 16"

SWITCH:

On/Off Rocker Switch at Base

#### ADDITIONAL FEATURES:

1 Convenience Outlet

2 USB Ports

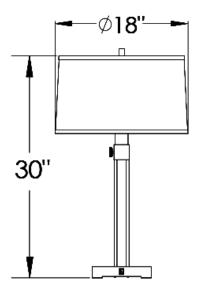
# LAMPING:



# Scott

# MODEL 4346-M1





# DIMENSIONS:

H: 30" Dia: 18"

# FINISH SHOWN:

Matte Black

WW Walnut Wood

# SHADE MATERIAL SHOWN:

Hardback Canvas White Linen W/ Self Fold Edge Top

& Bottom

SHADE SIZE:

H: 10 1/2" Dia: 18"

SWITCH:

On/Off Rocker Switch

# LAMPING:

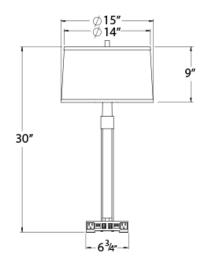
(2) Medium Base Socket, for LED A Style

Bulb or Self-Ballasted CFL









# DIMENSIONS:

H: 30" Dia: 15"

#### FINISH SHOWN:

BS Blackened Steel

#### SHADE MATERIAL SHOWN:

White Burlap Linen

SHADE SIZE:

H: 9" Dia: 15"

#### SWITCH:

(2) On/Off Rocker Switch at Base

#### ADDITIONAL FEATURES:

2 Convenience Outlets

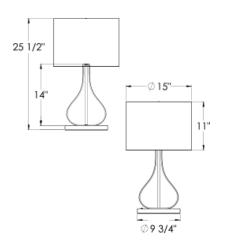
2 USB Ports

# LAMPING:









# DIMENSIONS:

H: 25 1/2" Dia: 15"

#### FINISH SHOWN:

BN Brushed Nickel

Blue Glass

# SHADE MATERIAL SHOWN:

Canvas White Linen

SHADE SIZE:

H: 11" Dia: 15"

SWITCH:

On/Off Rocker Switch at Base

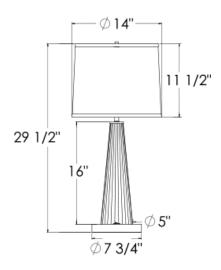
# LAMPING:

(1) Medium Base Socket, for LED A Style Bulb or Self-Ballasted CFL

Built of Sen-Banasted CFL







# DIMENSIONS:

H: 29 1/2" Dia: 14"

# FINISH SHOWN:

BN Brushed Nickel

Clear Glass

# SHADE MATERIAL SHOWN:

Canvas White Linen

SHADE SIZE:

H: 11 1/2" Dia: 14"

SWITCH:

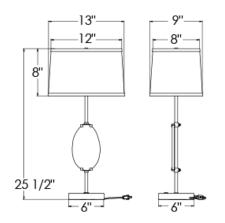
On/Off Rocker Switch at Base

# LAMPING:









# DIMENSIONS:

H: 25 1/2" D: 9" W: 13"

# FINISH SHOWN:

PN Polished Nickel

w/Natural Agate Stone

# SHADE MATERIAL SHOWN:

Westfield White Hardback Linen

SHADE SIZE:

H: 8" D: 9" W: 13"

# SWITCH:

3-Way Rocker Switch

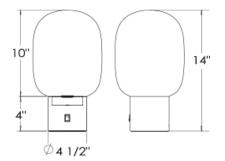
# LAMPING:











# DIMENSIONS:

H: 14" Dia: 8"

FINISH SHOWN:

BS Brushed Stainless Steel

#### SHADE MATERIAL SHOWN:

Opal Matte Glass

# SHADE SIZE:

H: 10" Dia: 8"

SWITCH:

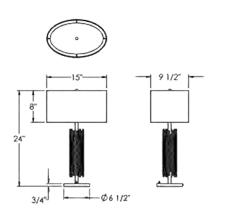
On/Off Rocker Switch

# LAMPING:









# DIMENSIONS:

H: 24" D: 9 1/2" W: 15"

FINISH SHOWN:

SN Satin Nickel

# SHADE MATERIAL SHOWN:

CD Ivory Linen

SHADE SIZE:

H: 8" D: 9 1/2" W: 15"

SWITCH:

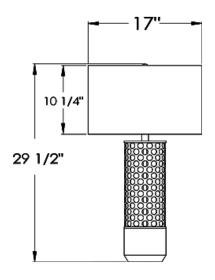
On/Off Push Button

LAMPING:









# DIMENSIONS:

H: 29 1/2" Dia: 17"

# FINISH SHOWN:

ANTB Antique Brass

#### SHADE MATERIAL SHOWN:

Hardback Shantung White White Silk Hand Tucked

Edges Top & Bottom

# SHADE SIZE:

H: 10 1/4" Dia: 17"

#### SWITCH:

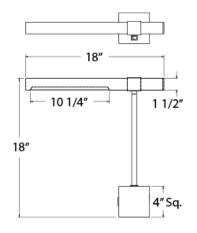
3-Way Rotary Switch At Socket

# LAMPING:









DIMENSIONS:

H: 18" D: 4" W: 18"

FINISH SHOWN:

ABZ Antique Bronze

PDMB Powder Coated Matte Black

SHADE MATERIAL SHOWN:

Opal Acrylic Diffuser

SWITCH:

On/Off Rocker Switch at Base

ADDITIONAL FEATURES:

1 Convenience Outlet

LAMPING:

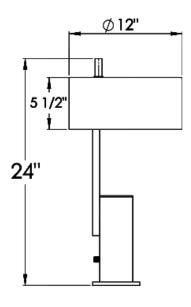
**L9-27K** 9 Watts, 2700K LED



# Scott

# MODEL 4371-CR





# DIMENSIONS:

H: 24" Dia: 12"

# FINISH SHOWN:

PC Polished Chrome

Grey Wood

# SHADE MATERIAL SHOWN:

Hardback Canvas White Linen Hand Tucked Edges Top

# & Bottom

SHADE SIZE:

H: 5 1/2" Dia: 12"

#### SWITCH:

Rotary Dimmer at Socket

#### LAMPING:

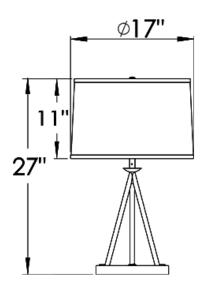
(2) Medium Base Socket, for LED A Style

Bulb or Self-Ballasted CFL









# DIMENSIONS:

H: 27" Dia: 17"

# FINISH SHOWN:

PDMB Powder Coated Matte Black

#### SHADE MATERIAL SHOWN:

Linda Cream Hardback with an Opal Matte Acrylic Top and Bottom Diffuser

# SHADE SIZE:

H: 11" Dia: 17"

#### SWITCH:

On/Off Rocker Switch

#### ADDITIONAL FEATURES:

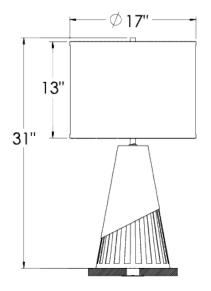
2 Convenience Outlets

#### LAMPING:









# DIMENSIONS:

H: 31" Dia: 17"

# FINISH SHOWN:

Faux Wood Medium Walnut

ABZ Antique Bronze

# SHADE MATERIAL SHOWN:

Brussels White Linen Opal Matte Acrylic

# SHADE SIZE:

H: 13" Dia: 17"

#### SWITCH:

On/Off Rocker Switch

#### LAMPING:

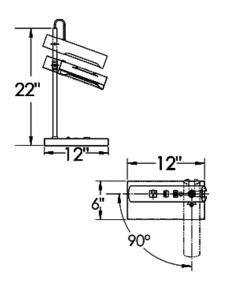
(2) Medium Base Socket, for LED A Style

Bulb or Self-Ballasted CFL









# DIMENSIONS:

H: 22" D: 12" W: 6"

# FINISH SHOWN:

PDMB Powder Coated Matte Black

ANTB Antique Brass

# SHADE MATERIAL SHOWN:

Opal Matte Acrylic Diffuser

# SWITCH:

On/Off Rocker Switch

1 USB Port

1 Convenience Outlet

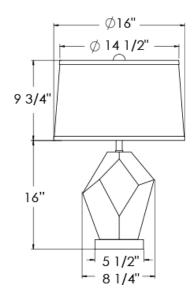
#### LAMPING:

(1) **L8-27K** 8 Watts, 2700K LED









# DIMENSIONS:

H: 26 3/4" D: 5 1/2" W: 8 1/4"

# FINISH SHOWN:

PC Polished Chrome

Precision-cut Faceted Crystal Body

# SHADE MATERIAL SHOWN:

Canvas White Linen

SHADE SIZE:

H: 9 3/4" Dia: 16"

#### SWITCH:

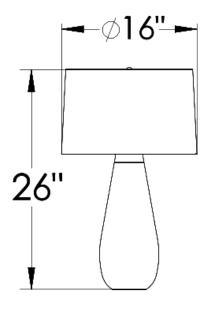
Rotary Dimmer Switch at Socket

# LAMPING:









# DIMENSIONS:

H: 26" Dia: 16"

# FINISH SHOWN:

ANTB Antique Brass

GL Hand Blown Glass

# SHADE MATERIAL SHOWN:

Linda Black Linen

SHADE SIZE:

H: 26" Dia: 16"

SWITCH:

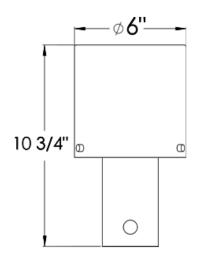
Full Range Dimmer

# LAMPING:









# DIMENSIONS:

H: 10 3/4" Dia: 6"

# FINISH SHOWN:

Satin Lacquered Brass

#### SHADE MATERIAL SHOWN:

Opal Matte Glass

#### SHADE SIZE:

H: 6" Dia: 6"

#### SWITCH:

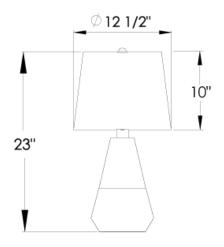
Full Range Dimmer

# LAMPING:









# DIMENSIONS:

H: 23" Dia: 12 1/2"

#### FINISH SHOWN:

Brown Wood #2

Cast Concrete

# SHADE MATERIAL SHOWN:

Brussels White Linen

SWITCH:

On/Off Micro Rocker Switch

#### LAMPING:

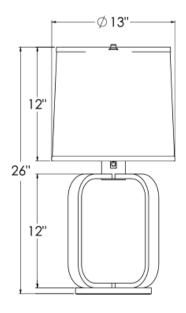
(1) Medium Base Socket, for LED A Style

Bulb or Self-Ballasted CFL









# DIMENSIONS:

H: 26" Dia: 13"

FINISH SHOWN:

Powder Coated Metallic Gold

#### SHADE MATERIAL SHOWN:

Laura White Linen

SHADE SIZE:

H: 12" Dia: 13"

SWITCH:

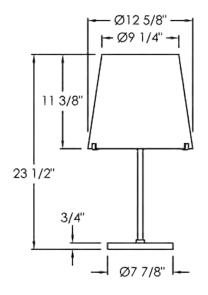
On/Off Rocker Switch

#### LAMPING:









# DIMENSIONS:

H: 23 1/2" Dia: 12 5/8"

# FINISH SHOWN:

BN Brushed Nickel

#### SHADE MATERIAL SHOWN:

Opal Matte Acrylic

#### SHADE SIZE:

H: 11 3/8" Dia: 12 5/8"

#### SWITCH:

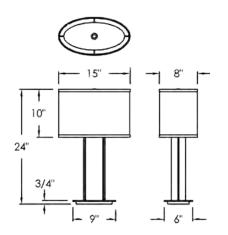
White In-Line Dimmer

# LAMPING:









# DIMENSIONS:

H: 24" D: 8" W: 15"

# FINISH SHOWN:

SN Satin Nickel

#### SHADE MATERIAL SHOWN:

CD Ivory Linen

SHADE SIZE:

H: 10" D: 8" W: 15"

SWITCH:

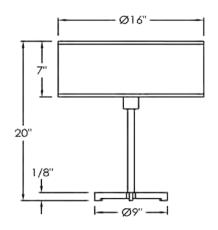
On/Off Turn Knob at Socket

#### LAMPING:









# DIMENSIONS:

H: 20" Dia: 16"

FINISH SHOWN:

SN Satin Nickel

#### SHADE MATERIAL SHOWN:

Metal

SHADE SIZE:

H: 7" Dia: 16"

SWITCH:

In-Line Dimmer

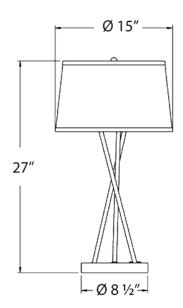
# LAMPING:











# DIMENSIONS:

H: 27" Dia: 15"

FINISH SHOWN:

SN Satin Nickel

#### SHADE MATERIAL SHOWN:

White Sandstone Linen

SHADE SIZE:

H: 9" Dia: 15"

SWITCH:

3-Way Rocker Switch

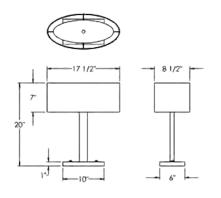
LAMPING:



# Scott

# MODEL 4427-M1





# DIMENSIONS:

H: 7" D: 8 1/2" W: 17 1/2"

# FINISH SHOWN:

SN Satin Nickel

#### SHADE MATERIAL SHOWN:

Laura White Linen

SHADE SIZE:

H: 7" D: 8 1/2" W: 17 1/2"

SWITCH:

On/Off Rocker Switch at Base

#### ADDITIONAL FEATURES:

1 Convenience Outlet

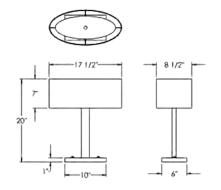
1 USB Port

# LAMPING:









# DIMENSIONS:

H: 20" D: 8 1/2" W: 17 1/2"

# FINISH SHOWN:

SN Satin Nickel

#### SHADE MATERIAL SHOWN:

Laura White Linen

SHADE SIZE:

H: 7" D: 8 1/2" W: 17 1/2"

# SWITCH:

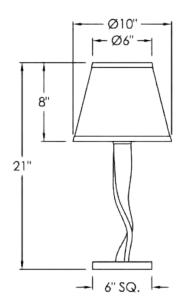
2 On/Off Rockers at Base

#### LAMPING:









# DIMENSIONS:

H: 21" Dia: 10"

# FINISH SHOWN:

PN Polished Nickel

#### SHADE MATERIAL SHOWN:

CD Ivory Linen

SHADE SIZE:

H: 8" Dia: 10"

SWITCH:

On/Off Switch at Socket

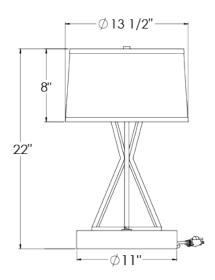
# LAMPING:



# Scott

# **MODEL 4429**





# DIMENSIONS:

H: 22" Dia: 13 1/2"

FINISH SHOWN:

PDBL Powder Coated Black

### ALSO AVAILABLE IN:

PC Polished Chrome

# SHADE MATERIAL SHOWN:

Canvas White Linen SHADE SIZE:

H: 8" Dia: 13 1/2"

SWITCH:

On/Off Rocker Switch at Base

#### ADDITIONAL FEATURES:

1 Convenience Outlet

2 USB Ports

#### LAMPING:

(2) Medium Base Socket, for LED A Style

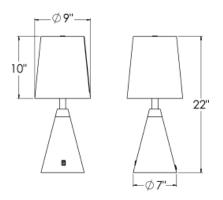












DIMENSIONS:

H: 22" Dia: 9"

FINISH SHOWN:

AGB Aged Brass

Faux Concrete

SHADE MATERIAL SHOWN:

Canvas White Linen

SHADE SIZE:

H: 10" Dia: 9"

SWITCH:

On/Off Rocker Switch

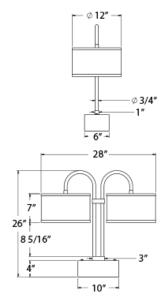
LAMPING:



# MODEL 4439-2







### DIMENSIONS:

H: 26 " D: 12 " W: 28 "

## FINISH SHOWN:

Polished Smoke Nickel

## SHADE MATERIAL SHOWN:

Canvas White Linen with an Opal Matte Acrylic Top Diffuser

### SHADE SIZE:

H: 7" Dia: 12"

#### SWITCH:

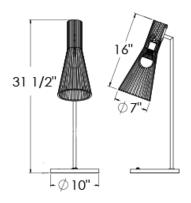
(2) On/Off Rocker Switch

### LAMPING:









### DIMENSIONS:

H: 31 1/2" Dia: 10"

FINISH SHOWN:

PDBL Powder Coated Black

#### SHADE MATERIAL SHOWN:

PDBL Powder Coated Black

Oak Wood

### SWITCH:

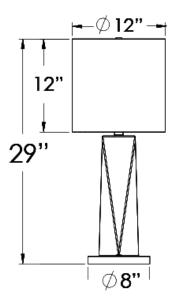
On/Off Rocker Switch

### LAMPING:









### DIMENSIONS:

H: 29" Dia: 8"

FINISH SHOWN:

ANTB Antique Brass

### SHADE MATERIAL SHOWN:

Hardback Shantung White

SHADE SIZE:

H: 12" Dia: 12"

SWITCH:

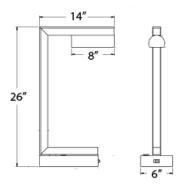
On/Off Rocker Switch

### LAMPING:









### DIMENSIONS:

H: 26" D: 14" W: 6"

## FINISH SHOWN:

ANTB Antique Brass

Gray Ash Wood

## SHADE MATERIAL SHOWN:

ANTB Antique Brass

### SWITCH:

On/Off Rocker Switch

### ADDITIONAL FEATURES:

1 Convenience Outlet

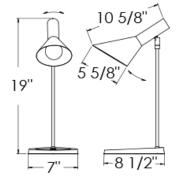
1 USB Port

## LAMPING:









## DIMENSIONS:

H: 19" D: 10 5/8" W: 7"

FINISH SHOWN:

ANTB Antique Brass

#### ALSO AVAILABLE IN:

PC Polished Chrome

PDMB Powder Coated Matte Black

#### SHADE MATERIAL SHOWN:

ANTB Antique Brass

#### SWITCH:

On/Off Rocker Switch at Base

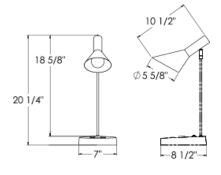
### LAMPING:





## MODEL 4449-M1





### DIMENSIONS:

H: 20 1/4" D: 10 1/2" W: 7"

## FINISH SHOWN:

ANTB Antique Brass

#### ALSO AVAILABLE IN:

PC Polished Chrome

### SHADE MATERIAL SHOWN:

Metal

## SHADE SIZE:

H: 10 1/2" Dia: 5 5/8"

#### SWITCH:

On/Off Rocker Switch

1 Convenience Outlet

2 USB Ports

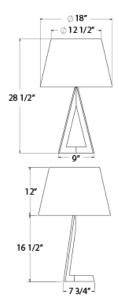
## LAMPING:

(1) Medium Base Socket, for LED A Style









DIMENSIONS:

H: 28 1/2" D: 7 3/4" W: 9"

FINISH SHOWN:

AP Antique Pewter

SHADE MATERIAL SHOWN:

Linda Cream Linen SHADE SIZE:

H: 12" Dia: 18"

SWITCH:

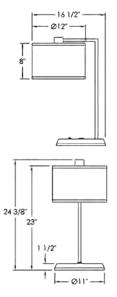
On/Off Rocker Switch Below Socket

LAMPING:









### DIMENSIONS:

H: 24 3/8" D: 16 1/2" W: 12"

FINISH SHOWN:

ORBZ Oil Rubbed Bronze

## SHADE MATERIAL SHOWN:

CD Ivory Linen

SHADE SIZE:

H: 8" Dia: 12"

SWITCH:

On/Off Rocker Switch at Base

### ADDITIONAL FEATURES:

1 Convenience Outlet

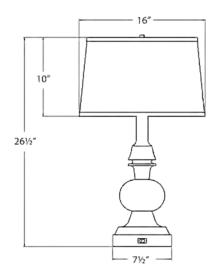
### LAMPING:











DIMENSIONS:

H: 26 1/2" Dia: 16"

FINISH SHOWN:

PN Polished Nickel

SHADE MATERIAL SHOWN:

Laura White Linen

SHADE SIZE:

H: 10" Dia: 16"

SWITCH:

On/Off Rocker Switch

ADDITIONAL FEATURES:

2 Convenience Outlets

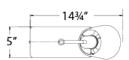
LAMPING:

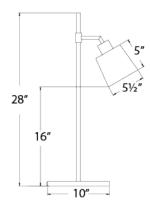
(1) Medium Base Socket, for LED A Style











## DIMENSIONS:

H: 28" D: 5" W: 14 3/4"

## FINISH SHOWN:

SB Satin Brass

BS Brushed Stainless Steel

### SHADE MATERIAL SHOWN:

Metal

SHADE SIZE:

H: 5" Dia: 5 1/2"

SWITCH:

On/Off Rocker Switch at Base

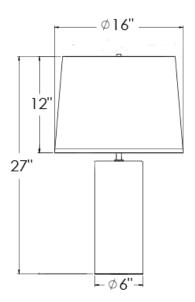
## LAMPING:











### DIMENSIONS:

H: 27" Dia: 16"

## FINISH SHOWN:

BS Brushed Stainless Steel

#### SHADE SIZE:

H: 12" Dia: 16"

### SWITCH:

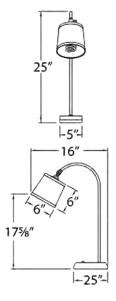
On/Off Rocker Switch Below Socket

### LAMPING:









### DIMENSIONS:

H: 25" D: 16" W: 6"

### FINISH SHOWN:

ORBZ Oil Rubbed Bronze

#### SHADE MATERIAL SHOWN:

CD Ivory Linen

SHADE SIZE:

H: 6" Dia: 6"

### SWITCH:

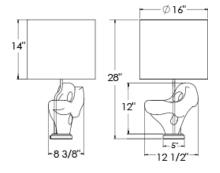
On/Off Rocker Switch at Base

### LAMPING:









### DIMENSIONS:

H: 28" Dia: 16"

FINISH SHOWN:

Satin Smoked Chrome

Super Clear Resin

## SHADE MATERIAL SHOWN:

Laura White Linen

SHADE SIZE:

H: 14" Dia: 16"

SWITCH:

On/Off Rotary Switch

## LAMPING:

(1) GU24 Base Socket, for LED A Style Bulb

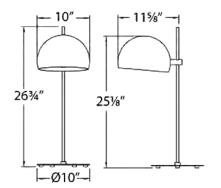
or Self-Ballasted CFL











### DIMENSIONS:

H: 26 3/4" D: 11 5/8" W: 10"

## FINISH SHOWN:

PC Polished Chrome

#### SHADE MATERIAL SHOWN:

Opal Matte Acrylic

### SHADE SIZE:

H: 6 1/2" Dia: 10"

#### SWITCH:

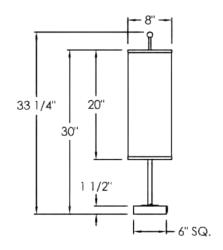
In-Line Dimmer

## LAMPING:









### DIMENSIONS:

H: 33 1/4" D: 8" W: 8"

FINISH SHOWN:

SN Satin Nickel

#### SHADE MATERIAL SHOWN:

Hardback CD Ivory

SHADE SIZE:

H: 20" D: 8" W: 8"

SWITCH:

On/Off Rocker Switch at Base

### ADDITIONAL FEATURES:

1 Convenience Outlet

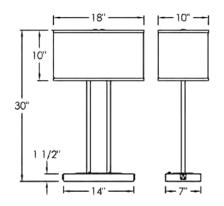
### LAMPING:

(1) Medium Base Socket, for LED A Style









### DIMENSIONS:

H: 30" D: 10" W: 18"

## FINISH SHOWN:

SN Satin Nickel

#### SHADE MATERIAL SHOWN:

CD Ivory Linen

SHADE SIZE:

H: 10" D: 10" W: 18"

SWITCH:

2 On/Off Rockers at Base

### ADDITIONAL FEATURES:

2 Convenience Outlets

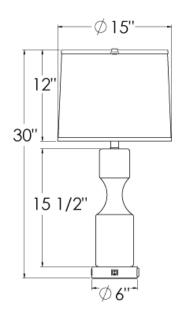
### LAMPING:

(2) Medium Base Socket, for LED A Style









### DIMENSIONS:

H: 30" Dia: 15"

## FINISH SHOWN:

PDBZ Powder Coated Bronze

Super Clear Resin

### SHADE MATERIAL SHOWN:

Brussels White Linen

SHADE SIZE:

H: 12" Dia: 15"

## SWITCH:

3-Way Rocker Switch

## ADDITIONAL FEATURES:

1 Convenience Outlet

1 USB Port

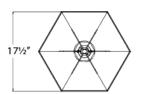
### LAMPING:

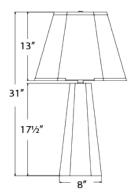
(1) Medium Base Socket, for LED A Style











### DIMENSIONS:

H: 31" Dia: 17 1/2"

FINISH SHOWN:

MBZ Model Bronze

#### SHADE MATERIAL SHOWN:

CD Ivory Linen

SHADE SIZE:

H: 13" Dia: 17 1/2"

SWITCH:

Push Through Switch at Socket

LAMPING:

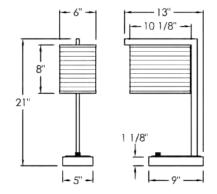
(1) GU24 Base Socket, for LED A Style Bulb

or Self-Ballasted CFL









### DIMENSIONS:

H: 21" D: 13" W: 6"

## FINISH SHOWN:

PC Polished Chrome

#### SHADE MATERIAL SHOWN:

Hardback with Kastlen Violen 488 Fabric SHADE SIZE:

H: 8" D: 10 1/8" W: 6"

### SWITCH:

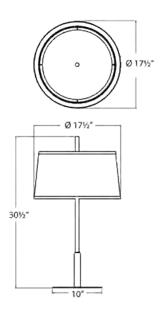
On/Off Rotary Switch on Base

### LAMPING:









### DIMENSIONS:

H: 30 1/2" Dia: 17 1/2"

FINISH SHOWN:

PC Polished Chrome

#### SHADE MATERIAL SHOWN:

White Canvas Linen with an Opal Matte Acrylic Top Diffuser

### SHADE SIZE:

H: 9 1/2" Dia: 17 1/2"

SWITCH:

In-Line Rocker

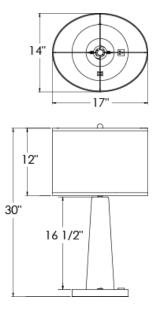
### LAMPING:





# MODEL 4526-Aqua





### DIMENSIONS:

H: 30" D: 14" W: 17"

## FINISH SHOWN:

SN Satin Nickel

BCH Brushed Chrome with Translucent Blue Resin

## SHADE MATERIAL SHOWN:

CD Ivory

## SHADE SIZE:

H: 12" D: 14" W: 17"

#### SWITCH:

On/Off Rocker Switch

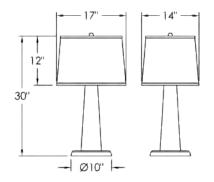
1 Convenience Outlet

#### LAMPING:









DIMENSIONS:

H: 30" D: 14" W: 17"

FINISH SHOWN:

BN Brushed Nickel

SHADE MATERIAL SHOWN:

Linda Cream Linen

SHADE SIZE:

H: 12" D: 14" W: 17"

SWITCH:

Dimmer on Socket

ADDITIONAL FEATURES:

1 Convenience Outlet

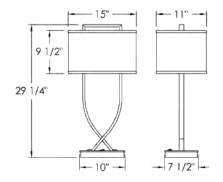
LAMPING:

(1) Medium Base Socket, for LED A Style









### DIMENSIONS:

H: 29 1/4" D: 11" W: 15"

FINISH SHOWN:

SN Satin Nickel

#### SHADE MATERIAL SHOWN:

Westfield White Hardback with an Opal Matte Acrylic Bottom Diffuser

### SHADE SIZE:

H: 9 1/2" D: 11" W: 15"

SWITCH:

On/Off Rocker Switch at Base

#### ADDITIONAL FEATURES:

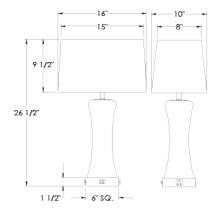
2 Convenience Outlets

### LAMPING:









### DIMENSIONS:

H: 26 1/2" D: 10" W: 16"

## FINISH SHOWN:

PC Polished Chrome

Translucent Amber Resin

### SHADE MATERIAL SHOWN:

Linda Cream Linen

SHADE SIZE:

H: 9 1/2" D: 10" W: 16"

SWITCH:

On/Off Rocker Switch at Base

## ADDITIONAL FEATURES:

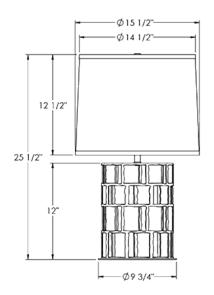
2 Convenience Outlets

### LAMPING:









### DIMENSIONS:

H: 25 1/2" Dia: 15 1/2"

## FINISH SHOWN:

BWI Black Wrought Iron

#### SHADE MATERIAL SHOWN:

Brussels Cream Linen

SHADE SIZE:

H: 12 1/2" Dia: 15 1/2"

### SWITCH:

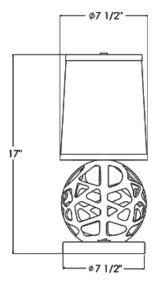
On/Off Rocker Switch Below Socket

### LAMPING:









### DIMENSIONS:

H: 17" Dia: 7 1/2"

FINISH SHOWN:

PN Polished Nickel

## SHADE MATERIAL SHOWN:

CD Ivory Linen

SHADE SIZE:

H: 9" Dia: 7 1/2"

SWITCH:

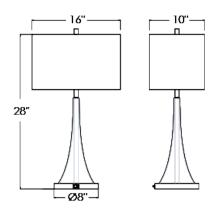
On/Off Rocker Switch at Base

### LAMPING:









### DIMENSIONS:

H: 28" Dia: 8"

FINISH SHOWN:

PC Polished Chrome

Clear Sandblasted Glass

## SHADE MATERIAL SHOWN:

CD Ivory

SHADE SIZE:

H: 10" D: 10" W: 16"

SWITCH:

On/Off Rocker Switch

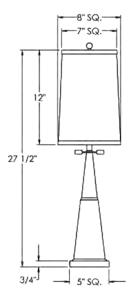
## LAMPING:











### DIMENSIONS:

H: 27 1/2" D: 8" W: 8"

FINISH SHOWN:

ANTB Antique Brass

#### SHADE MATERIAL SHOWN:

Laura White Linen

SHADE SIZE:

H: 12" D: 8" W: 8"

SWITCH:

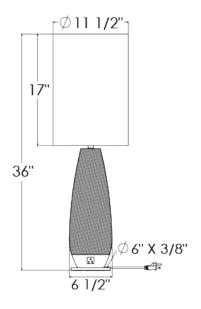
On/Off Rocker Switch Below Socket

### LAMPING:









DIMENSIONS:

H: 36" Dia: 11 1/2"

FINISH SHOWN:

PDBL Powder Coated Black

SHADE MATERIAL SHOWN:

Cream Linen

SHADE SIZE:

H: 17" Dia: 11 1/2"

SWITCH:

Full Range Dimmer

1 Convenience Outlet

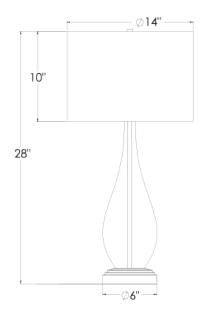
LAMPING:

(1) Medium Base Socket, for LED A Style









### DIMENSIONS:

H: 28" Dia: 14"

FINISH SHOWN:

Custom Brushed Brass

#### SHADE MATERIAL SHOWN:

Canvas White Linen

SHADE SIZE:

H: 10" Dia: 14"

SWITCH:

Full Range In-Line Dimmer

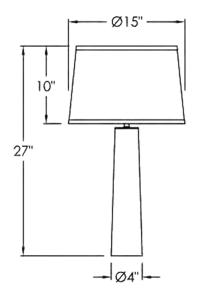
### LAMPING:

(1) Medium Base Socket, for LED A Style









### DIMENSIONS:

H: 27" Dia: 15"

FINISH SHOWN:

PC Polished Chrome

## SHADE MATERIAL SHOWN:

Canvas White Linen

SHADE SIZE:

H: 10" Dia: 15"

SWITCH:

On/Off Rocker Switch Below Socket

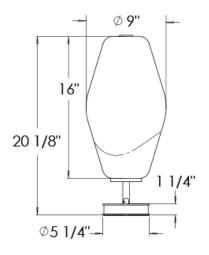
### LAMPING:











### DIMENSIONS:

H: 20 1/8" Dia: 9"

## FINISH SHOWN:

**BB** Brushed Brass

#### SHADE MATERIAL SHOWN:

Frosted Glass

SHADE SIZE:

H: 16" Dia: 9"

SWITCH:

Rotary Dimmer at Socket

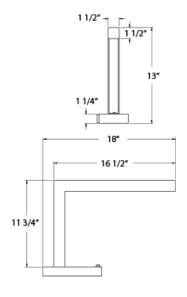
### LAMPING:

(1) Medium Base Socket, for LED A Style

Antique Bulb







## DIMENSIONS:

H: 13" D: 18" W: 4"

## FINISH SHOWN:

ORBZ Oil Rubbed Bronze

#### SHADE MATERIAL SHOWN:

Opal Matte Acrylic

### SWITCH:

On/Off Rocker Switch at Base

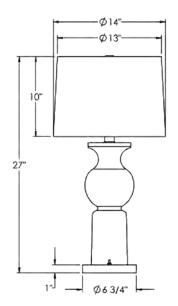
### LAMPING:



**L16-30K** 16 Watts, 3000K LED







### DIMENSIONS:

H: 27" Dia: 14"

## FINISH SHOWN:

DW Dark Walnut

BN Brushed Nickel

## SHADE MATERIAL SHOWN:

Laura White Linen

SHADE SIZE:

H: 10" Dia: 14"

SWITCH:

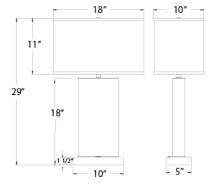
4 Way Push Switch at Base

## LAMPING:









### DIMENSIONS:

H: 29" D: 10" W: 18"

### FINISH SHOWN:

ANTB Antique Brass

White Marble

# SHADE MATERIAL SHOWN:

CD Ivory Linen

SHADE SIZE:

H: 11" D: 10" W: 18"

SWITCH:

On/Off Rocker Switch at Base

### LAMPING:

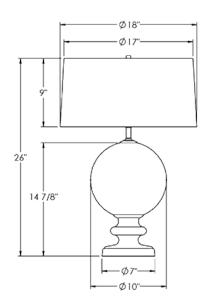
(2) Medium Base Socket, for LED A Style

Bulb or Self-Ballasted CFL









### DIMENSIONS:

H: 26" Dia: 18"

FINISH SHOWN:

Natural Tan Travertine

#### SHADE MATERIAL SHOWN:

Laura White Linen

SHADE SIZE:

H: 9" Dia: 18"

SWITCH:

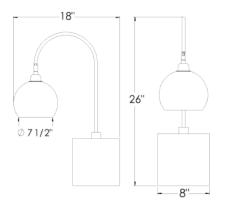
On/Off Rocker at Outlet

### LAMPING:









### DIMENSIONS:

H: 26" D: 18" W: 8"

### FINISH SHOWN:

BN Brushed Nickel

WCA White Cast Alabaster

# SHADE MATERIAL SHOWN:

Opal Matte Glass

### SHADE SIZE:

H: 7 1/2" Dia: 7 1/2"

#### SWITCH:

On/Off Rocker Switch at Base

### LAMPING:

(1) Medium Base Socket, for LED A Style

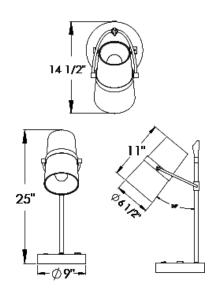
Bulb or Self-Ballasted CFL



# Scott

# MODEL 4581-M1-BLK





### DIMENSIONS:

H: 25" Dia: 9"

### FINISH SHOWN:

PDMB Powder Coated Matte Black

BS Blackened Steel

### SHADE MATERIAL SHOWN:

Hardback Laura White Linen

SHADE SIZE:

H: 11" Dia: 6 1/2"

#### SWITCH:

Round On/Off Rocker Switch

1 Convenience Outlet

1 USB Port

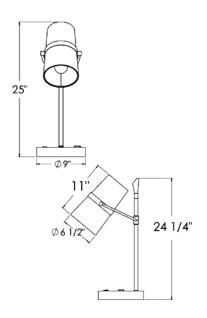
### LAMPING:



# Scott

# MODEL 4581-M1





### DIMENSIONS:

H: 25" Dia: 9"

### FINISH SHOWN:

AGB Aged Brass

#### SHADE MATERIAL SHOWN:

Laura White Linen

SHADE SIZE:

H: 11" Dia: 6 1/2"

### SWITCH:

Round On/Off Rocker Switch

### ADDITIONAL FEATURES:

1 Convenience Outlet

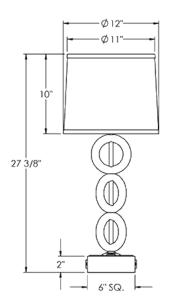
1 USB Port

### LAMPING:









### DIMENSIONS:

H: 27 3/8" Dia: 12"

### FINISH SHOWN:

PC Polished Chrome

#### SHADE MATERIAL SHOWN:

Canvas White Linen

SHADE SIZE:

H: 10" Dia: 12"

### SWITCH:

On/Off Rocker Switch at Base

2 Convenience Outlets

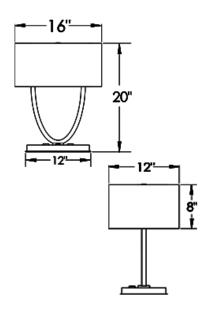
### LAMPING:





# **MODEL 4586-MOD1**





### DIMENSIONS:

H: 20" D: 12" W: 16"

FINISH SHOWN:

Sand Drift Vista Gold

#### SHADE MATERIAL SHOWN:

Hardback CD Ivory

SHADE SIZE:

H: 8" Dia: 12"

SWITCH:

On/Off Rocker Switch

# ADDITIONAL FEATURES:

2 Convenience Outlets

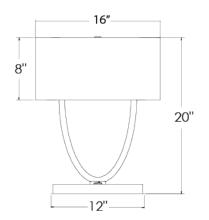
### LAMPING:











### DIMENSIONS:

H: 20" D: 12" W: 16"

FINISH SHOWN:

Custom Brushed Brass

#### SHADE MATERIAL SHOWN:

Canvas White Linen

SHADE SIZE:

H: 8" D: 12" W: 16"

SWITCH:

On/Off Rocker Switch at Base

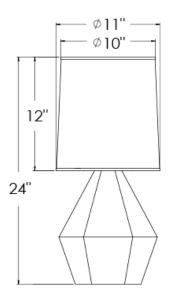
### LAMPING:











### DIMENSIONS:

H: 24" Dia: 11"

### FINISH SHOWN:

PC Polished Chrome

Faux Concrete

# SHADE MATERIAL SHOWN:

Canvas White Linen

SHADE SIZE:

H: 12" Dia: 11"

#### SWITCH:

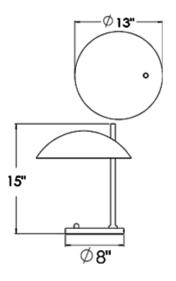
On/Off Rocker Switch Below Socket

### LAMPING:









### DIMENSIONS:

H: 15" Dia: 13"

FINISH SHOWN:

BB Brushed Brass

# SHADE MATERIAL SHOWN:

Matte Black

# SWITCH:

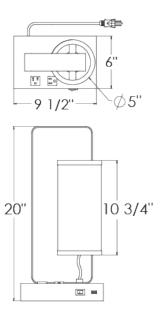
3-Way Rotary Switch

### LAMPING:









### DIMENSIONS:

H: 20" D: 6" W: 9 1/2"

### FINISH SHOWN:

AP Antique Pewter

#### SHADE MATERIAL SHOWN:

Canvas White Linen

SHADE SIZE:

H: 10 3/4" Dia: 5"

SWITCH:

On/Off Rocker Switch at Base

### ADDITIONAL FEATURES:

2 Convenience Outlets

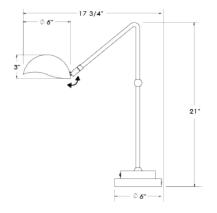
1 USB Port

### LAMPING:









### DIMENSIONS:

H: 21" D: 6" W: 17 3/4"

### FINISH SHOWN:

PDMB Powder Coated Matte Black

SB Satin Brass

# SHADE MATERIAL SHOWN:

Metal

SWITCH:

On/Off Rocker Switch at Base

### LAMPING:



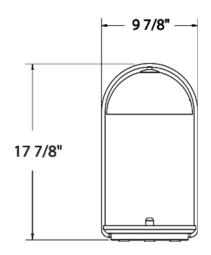
**L8-27K** 8 Watts, 2700K LED











### DIMENSIONS:

H: 17 7/8" Dia: 9 7/8"

### FINISH SHOWN:

SB Satin Brass

White Marble

# SHADE MATERIAL SHOWN:

Opal Matte Acrylic

### SWITCH:

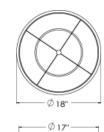
Rotary Dimmer at Socket

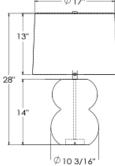
### LAMPING:











### DIMENSIONS:

H: 28" Dia: 18"

FINISH SHOWN:

PN Polished Nickel

Faux Wood Medium Walnut

### SHADE MATERIAL SHOWN:

Brussels White Linen

SHADE SIZE:

H: 13" Dia: 18"

SWITCH:

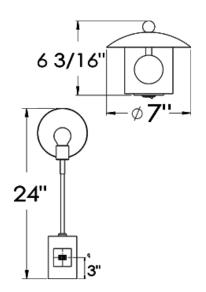
On/Off Micro Rocker Switch

### LAMPING:









### DIMENSIONS:

H: 24" D: 6 3/16" W: 7"

### FINISH SHOWN:

ANTB Antique Brass

White Marble

# SWITCH:

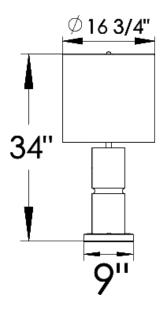
On/Off Rocker Switch

### LAMPING:









### DIMENSIONS:

H: 34" Dia: 16 3/4"

### FINISH SHOWN:

SBSatin Blackened Bronze

Resin Body with White and Blue Gradation Finish

### SHADE MATERIAL SHOWN:

Hardback Canvas White Linen

SHADE SIZE:

H: 16" Dia: 16 3/4"

#### SWITCH:

On/Off Rocker Switch

### ADDITIONAL FEATURES:

2 Convenience Outlets

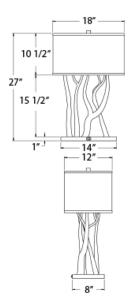
2 USB Ports

### LAMPING:









### DIMENSIONS:

H: 27 " D: 12" W: 14"

FINISH SHOWN:

Painted Gold

# SHADE MATERIAL SHOWN:

CD Ivory Linen with an Opal Matte Acrylic Top Diffuser

### SHADE SIZE:

H: 10 1/2 " D: 12 " W: 18 "

SWITCH:

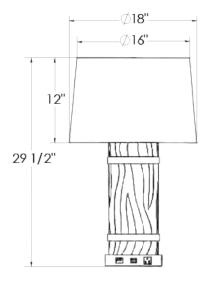
On/Off Rocker Switch

### LAMPING:









### DIMENSIONS:

H: 29 1/2" Dia: 18"

### FINISH SHOWN:

 $\boldsymbol{BZ} \; Bronze$ 

# SHADE MATERIAL SHOWN:

Brussels White Linen

SHADE SIZE:

H: 12" Dia: 18"

### SWITCH:

3 Way Rocker at Base

### ADDITIONAL FEATURES:

1 Convenience Outlet

1 USB Port

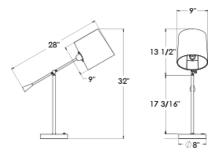
### LAMPING:











### DIMENSIONS:

H: 32" D: 28" W: 9"

### FINISH SHOWN:

PC Polished Chrome

### SHADE MATERIAL SHOWN:

Canvas White Linen

### SWITCH:

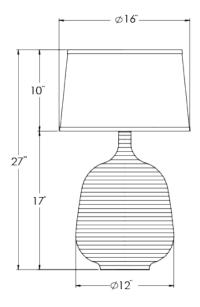
On/Off Rocker Switch

# LAMPING:









DIMENSIONS:

H: 27" Dia: 16"

FINISH SHOWN:

Hemp Rope

SHADE MATERIAL SHOWN:

Brussels Cream Linen

SHADE SIZE:

H: 10" Dia: 16"

SWITCH:

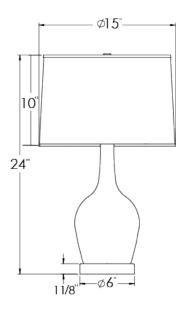
On/Off Rocker Switch Below Socket

LAMPING:









DIMENSIONS:

H: 24" Dia: 15"

FINISH SHOWN:

SN Satin Nickel

Mango Wood

SHADE MATERIAL SHOWN:

Canvas White Linen

SHADE SIZE:

H: 10" Dia: 15"

SWITCH:

3 Way Rocker at Base

LAMPING:

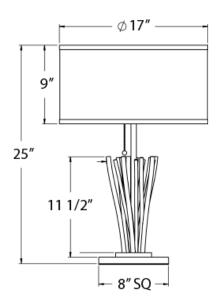
(2) Medium Base Socket, for LED A Style

Bulb or Self-Ballasted CFL









### DIMENSIONS:

H: 25" Dia: 17"

FINISH SHOWN:

Matte Black

Birch Branches

# SHADE MATERIAL SHOWN:

CD Ivory

SHADE SIZE:

H: 9" Dia: 17"

SWITCH:

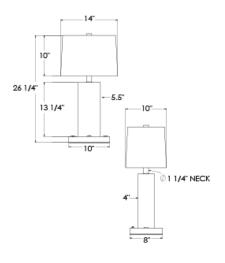
On/Off Rocker Switch at Socket

# LAMPING:









### DIMENSIONS:

H: 26 1/4" D: 10" W: 14"

### FINISH SHOWN:

BN Brushed Nickel

Wh Powder Coated White

# SHADE MATERIAL SHOWN:

CD Ivory Linen

SHADE SIZE:

H: 10" D: 10" W: 14"

SWITCH:

On/Off Rocker Switch at Top Base

# ADDITIONAL FEATURES:

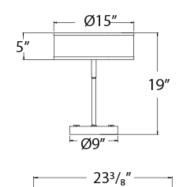
2 Convenience Outlets

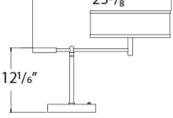
### LAMPING:











### DIMENSIONS:

H: 19" D: 23 3/8" W: 15"

### FINISH SHOWN:

PN Polished Nickel

#### SHADE MATERIAL SHOWN:

Canvas White Linen with an Opal Matte Acrylic Top Diffuser

### SHADE SIZE:

H: 5" Dia: 15"

#### SWITCH:

On/Off Rocker Switch at Base

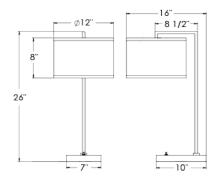
2 Convenience Outlets

# LAMPING:









### DIMENSIONS:

H: 26" D: 16" W: 12"

### FINISH SHOWN:

BN Brushed Nickel

#### SHADE MATERIAL SHOWN:

Laura White Linen with an Opal Matte Acrylic Top Diffuser

### SHADE SIZE:

H: 8" Dia: 12"

### SWITCH:

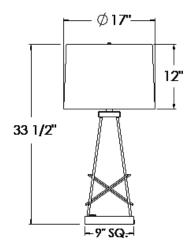
3-Way Push Switch

### LAMPING:









### DIMENSIONS:

H: 33 1/2" Dia: 17"

### FINISH SHOWN:

Statuary Bronze

#### SHADE MATERIAL SHOWN:

Brussels White Linen

SHADE SIZE:

H: 12" Dia: 17"

### SWITCH:

On/Off Rocker Switch

### ADDITIONAL FEATURES:

1 Convenience Outlet

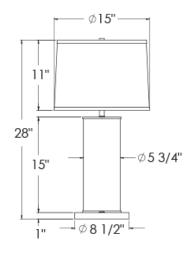
1 USB Port

### LAMPING:









### DIMENSIONS:

H: 28 " Dia: 15 "

### FINISH SHOWN:

AGB Aged Brass

#### SHADE MATERIAL SHOWN:

Brussels Cream Linen with an Opal Matte Acrylic Top and Bottom Diffuser

### SHADE SIZE:

H: 11" Dia: 15 "

#### SWITCH:

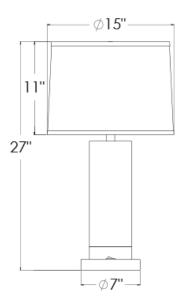
2 On/Off Rockers at Base

### LAMPING:









### DIMENSIONS:

H: 27" Dia: 15"

### FINISH SHOWN:

PN Polished Nickel

#### SHADE MATERIAL SHOWN:

Black Shantung Linen SHADE SIZE:

H: 15" Dia: 15"

### SWITCH:

On/Off Rocker Switch at Base

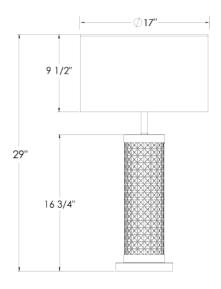
### LAMPING:

(1) GU24 Base Socket, for LED A Style Bulb or Self-Ballasted CFL









### DIMENSIONS:

H: 29" Dia: 17"

FINISH SHOWN:

PC Polished Chrome

#### SHADE MATERIAL SHOWN:

Hardback Silver Perforated SHADE SIZE:

H: 9 1/2" Dia: 17"

SWITCH:

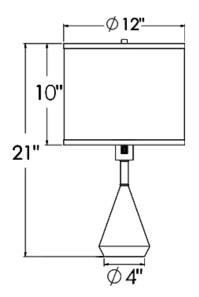
In-Line Dimmer

### LAMPING:









### DIMENSIONS:

H: 21" Dia: 12"

### FINISH SHOWN:

PDBZ Powder Coated Bronze

WW Walnut Wood

# SHADE MATERIAL SHOWN:

Hardback Canvas White Linen

SHADE SIZE:

H: 10" Dia: 12"

#### SWITCH:

On/Off Micro Rocker Switch

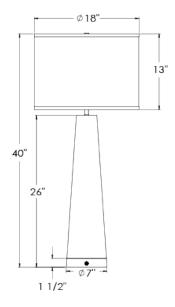
### LAMPING:











### DIMENSIONS:

H: 40" Dia: 18"

### FINISH SHOWN:

BC Brushed Chrome with Cased Glossy Opal Hand Blown Glass

# SHADE MATERIAL SHOWN:

Linda Cream Linen

SHADE SIZE:

H: 13" Dia: 18"

SWITCH:

Rotary Dimmer at Base

### LAMPING:

(2) Medium Base Socket, for LED A Style

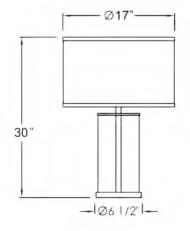
Bulb or Self-Ballasted CFL





# MODEL 4690-M1





### DIMENSIONS:

H: 30" Dia: 17"

FINISH SHOWN:

ANTB Antique Brass

#### SHADE MATERIAL SHOWN:

Hardback Canvas White Linen SHADE SIZE:

H: 12" Dia: 17"

SWITCH:

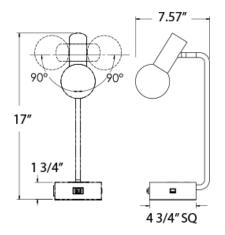
On/Off Rocker Switch at Column

### LAMPING:









### DIMENSIONS:

H: 17" D: 7.57" W: 4.75"

### FINISH SHOWN:

PDMB Powder Coated Matte Black

ANTB Antique Brass

# SHADE MATERIAL SHOWN:

Opal Matte Glass

### SWITCH:

On/Off Rocker Switch at Base

### ADDITIONAL FEATURES:

1 Convenience Outlet

1 USB Port

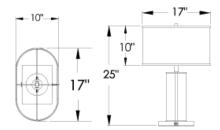
Wireless Charger

### LAMPING:









### DIMENSIONS:

H: 25" D: 10" W: 17"

### FINISH SHOWN:

PN Polished Nickel

#### SHADE MATERIAL SHOWN:

Brussels White Linen SHADE SIZE:

H: 10" D: 10" W: 17"

### SWITCH:

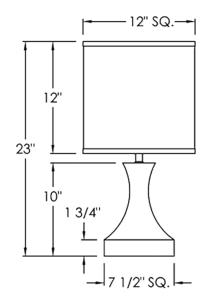
On/Off Rocker Switch at Base

### LAMPING:









### DIMENSIONS:

H: 23" D: 12" W: 12"

### FINISH SHOWN:

PN Polished Nickel

#### SHADE MATERIAL SHOWN:

Dark Brown Silk

SHADE SIZE:

H: 12" D: 12" W: 12"

### SWITCH:

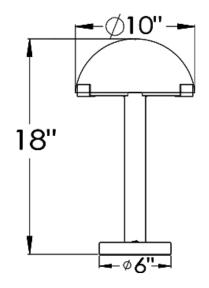
3-Way Rocker Switch

### LAMPING:









### DIMENSIONS:

H: 18" Dia: 10"

FINISH SHOWN:

ORBZ Oil Rubbed Bronze

### SHADE MATERIAL SHOWN:

Faux Alabaster Acrylic Diffuser

### SWITCH:

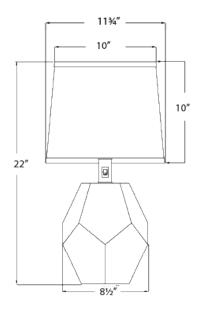
On/Off Rocker Switch

#### LAMPING:









### DIMENSIONS:

H: 22" Dia: 11 3/4"

FINISH SHOWN:

SB Satin Brass

#### SHADE MATERIAL SHOWN:

Linda Cream Linen

SHADE SIZE:

H: 10" Dia: 11 3/4"

SWITCH:

On/Off Rocker Switch at Column

#### LAMPING:

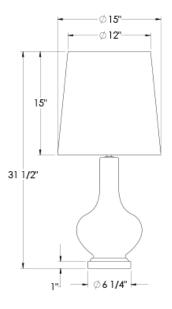
(1) GU24 Base Socket, for LED A Style Bulb

or Self-Ballasted CFL









### DIMENSIONS:

H: 31 1/2" Dia: 15"

# FINISH SHOWN:

PC Polished Chrome

#### SHADE MATERIAL SHOWN:

White Linen with an Opal Matte Acrylic Top Diffuser

#### SHADE SIZE:

H: 15" Dia: 15"

#### SWITCH:

On/Off Rocker Switch at Base

# LAMPING:

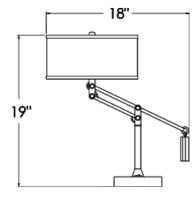
(1) Medium Base Socket, for LED A Style Bulb or Self-Ballasted CFL



# Scott

# MODEL 4723-M3





# DIMENSIONS:

H: 19" D: 18" W: 11 1/2"

# FINISH SHOWN:

PDMB Powder Coated Matte Black

#### SHADE MATERIAL SHOWN:

Hardback Brussels White Linen with an Opal Matte Acrylic Top Diffuser

### SHADE SIZE:

H: 7" Dia: 11 1/2"

#### SWITCH:

On/Off Rocker Switch

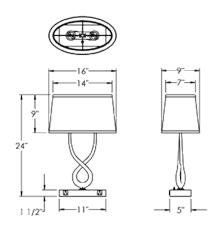
#### LAMPING:

(2) GU24 Base Socket, for LED A Style Bulb or Self-Ballasted CFL









### DIMENSIONS:

H: 9" D: 9" W: 16"

# FINISH SHOWN:

PN Polished Nickel

#### SHADE MATERIAL SHOWN:

Canvas White Linen

SHADE SIZE:

H: 9" D: 9" W: 16"

#### SWITCH:

4 Way Push Switch at Base

#### ADDITIONAL FEATURES:

2 Convenience Outlets

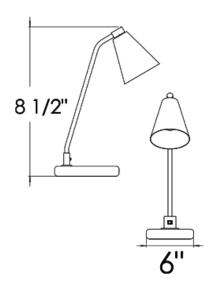
#### LAMPING:

(2) GU24 Base Socket, for LED A Style Bulb or Self-Ballasted CFL









### DIMENSIONS:

H: 8 1/2" D: 13" W: 6"

# FINISH SHOWN:

PDMB Powder Coated Matte Black

White Marble

### SHADE MATERIAL SHOWN:

Metal

SWITCH:

On/Off Micro Rocker Switch

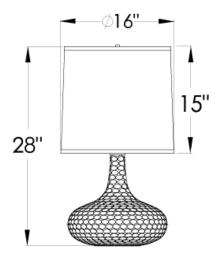
#### LAMPING:

(1) Medium Base Socket, for LED A Style Bulb or Self-Ballasted CFL









DIMENSIONS:

H: 28" Dia: 14"

FINISH SHOWN:

Champagne Metallic

SHADE MATERIAL SHOWN:

Hardback Cream Linen

SHADE SIZE:

H: 15" Dia: 16"

SWITCH:

On/Off Switch

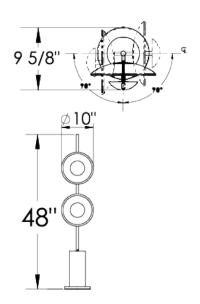
LAMPING:

(1) Medium Base Socket, for LED A Style









### DIMENSIONS:

H: 48" D: 9 5/8" W: 10"

# FINISH SHOWN:

PDMB Powder Coated Matte Black

Powder Coated Tiger Drylac

# SHADE MATERIAL SHOWN:

Opal Matte Glass

PDMB Powder Coated Matte Black

Powder Coated Tiger Drylac

#### SWITCH:

On/Off Toggle Switch at Base

#### LAMPING:

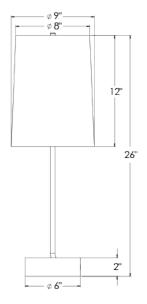
(2) **L56-30K** 56 Watts, 3000K LED, 90CRI,

50,000 Hour Rated Life









### DIMENSIONS:

H: 26" Dia: 9"

FINISH SHOWN:

ANTB Antique Brass

#### SHADE MATERIAL SHOWN:

Linda Cream Linen

SHADE SIZE:

H: 12" Dia: 9"

SWITCH:

On/Off In-Line Rocker Switch

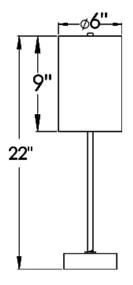
#### LAMPING:

(1) GU24 Base Socket, for LED A Style Bulb or Self-Ballasted CFL









DIMENSIONS:

H: 22" Dia: 6"

FINISH SHOWN:

SN Satin Nickel

SHADE MATERIAL SHOWN:

Hardback Brussels White Linen

SHADE SIZE:

H: 9" Dia: 6"

SWITCH:

On/Off Rocker Switch

ADDITIONAL FEATURES:

1 Convenience Outlet

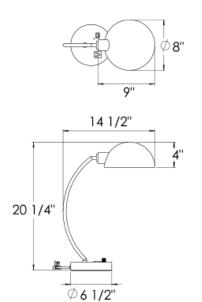
LAMPING:

(1) Medium Base Socket, for LED A Style









### DIMENSIONS:

H: 20 1/4" D: 14 1/2" W: 8"

# FINISH SHOWN:

ORBZ Oil Rubbed Bronze

#### SHADE MATERIAL SHOWN:

Metal

SHADE SIZE:

H: 4" Dia: 8"

SWITCH:

Rotary Dimmer at Base

#### ADDITIONAL FEATURES:

1 Convenience Outlet

1 USB Port

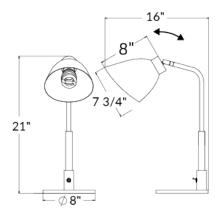
### LAMPING:

(1) Medium Base Socket, for LED A Style Bulb or Self-Ballasted CFL









### DIMENSIONS:

H: 21" D: 16" W: 8"

# FINISH SHOWN:

PDBL Powder Coated Black

ANTB Antique Brass

### SHADE MATERIAL SHOWN:

PDBL Powder Coated Black

### SHADE SIZE:

H: 8" Dia: 7 3/4"

#### SWITCH:

Brass On/Off Toggle Switch

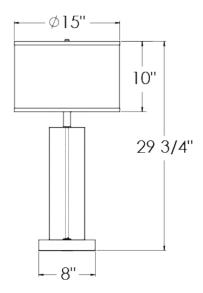
#### LAMPING:

(1) Medium Base Socket, for LED A Style









DIMENSIONS:

H: 29 3/4" Dia: 15"

FINISH SHOWN:

BN Brushed Nickel

SHADE MATERIAL SHOWN:

Laura White Linen SHADE SIZE:

H: 10" Dia: 15"

SWITCH:

On/Off Rocker Switch at Base

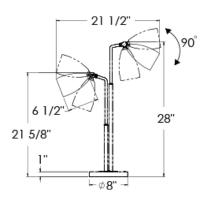
LAMPING:

(1) Medium Base Socket, for LED A Style Bulb or Self-Ballasted CFL









### DIMENSIONS:

H: 28" D: 4" W: 21 1/2"

# FINISH SHOWN:

AGB Aged Brass

PDMB Powder Coated Matte Black

### SHADE SIZE:

H: 6 1/2" D: 4" W: 4"

#### SWITCH:

On/Off Rocker Switch

#### ADDITIONAL FEATURES:

2 USB Ports

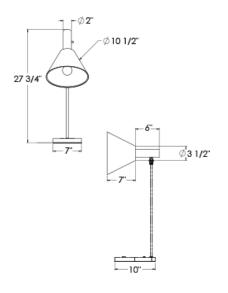
#### LAMPING:

(2) Medium Base Socket, for LED A Style Bulb or Self-Ballasted CFL









### DIMENSIONS:

H: 27 3/4" D: 13" W: 10 1/2 "

# FINISH SHOWN:

Powder Coated Flat Black

#### SHADE MATERIAL SHOWN:

Hardback Canvas White Linen SHADE SIZE:

H: 7" Dia: 10 1/2"

### SWITCH:

On/Off Rocker Switch at Base

#### ADDITIONAL FEATURES:

2 USB Ports

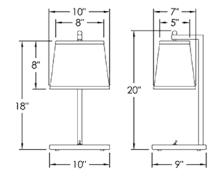
#### LAMPING:

(1) GU24 Base Socket, for LED A Style Bulb or Self-Ballasted CFL









### DIMENSIONS:

H: 20" D: 9" W: 10"

FINISH SHOWN:

PC Polished Chrome

#### SHADE MATERIAL SHOWN:

CD Ivory Linen

SHADE SIZE:

H: 8" D: 7" W: 10"

SWITCH:

On/Off Toggle Switch at Base

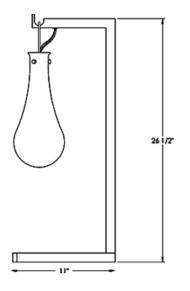
#### LAMPING:

(1) Medium Base Socket, for LED A Style









### DIMENSIONS:

H: 26 1/2" D: 11" W: 12"

# FINISH SHOWN:

PN Polished Nickel

# SWITCH:

On/Off In-Line Rocker Switch

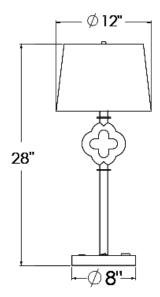
#### LAMPING

(1) GU24 Base Socket, for LED A Style Bulb or Self-Ballasted CFL









### DIMENSIONS:

H: 28" Dia: 8"

# FINISH SHOWN:

Powder Coated Flat Black

#### SHADE MATERIAL SHOWN:

Hardback Laura White Linen

SHADE SIZE:

H: 8 1/2" Dia: 12"

### SWITCH:

On/Off Rocker Switch

#### LAMPING:

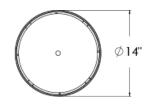
(1) Medium Base Socket, for LED A Style Bulb or Self-Ballasted CFL

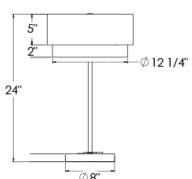


# Scott

# **MODEL 4790**







### DIMENSIONS:

H: 24" Dia: 14"

# FINISH SHOWN:

SB Satin Brass

Statuary Bronze

# SHADE MATERIAL SHOWN:

Metal with an Opal Matte Acrylic Top Diffuser

### SHADE SIZE:

H: 7" Dia: 14"

#### SWITCH:

3-Way Rocker Switch

### ADDITIONAL FEATURES:

1 USB Port

1 Convenience Outlet

#### LAMPING:

(2) Medium Base Socket, for LED A Style



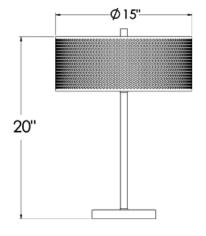






# MODEL 4792-M2





### DIMENSIONS:

H: 20" Dia: 15"

# FINISH SHOWN:

PDBB Powder Coated Blackened Brass

#### SHADE MATERIAL SHOWN:

Perforated Metal

SWITCH:

Rotary Dimmer Switch at Socket

Bulb or Self-Ballasted CFL

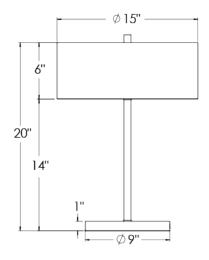
### LAMPING:

(2) Medium Base Socket, for LED A Style









### DIMENSIONS:

H: 21" Dia: 15"

# FINISH SHOWN:

PDBZ Powder Coated Bronze

AGB Aged Brass

# SHADE MATERIAL SHOWN:

Metal

# SHADE SIZE:

H: 6" Dia: 15"

SWITCH:

Rotary Dimmer at Socket

# LAMPING:

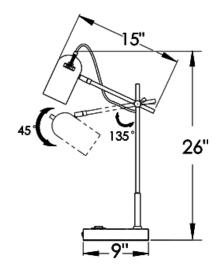
(2) Medium Base Socket, for LED A Style



# Scott

# MODEL 4794-M1





### DIMENSIONS:

H: 26" D: 15" W: 5"

# FINISH SHOWN:

PC Polished Chrome

BS Blackened Steel

### SHADE MATERIAL SHOWN:

Metal BS Blackened Steel

### SWITCH:

Round On/Off Rocker Switch

#### ADDITIONAL FEATURES:

1 USB Port

1 Convenience Outlet

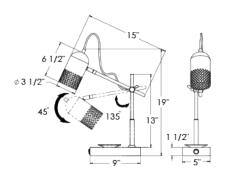
### LAMPING:

(1) GU24 Base Socket, for LED A Style Bulb or Self-Ballasted CFL









### DIMENSIONS:

H: 19" D: 15" W: 5"

# FINISH SHOWN:

ANTB Antique Brass

PDBL Powder Coated Black

### SHADE MATERIAL SHOWN:

Metal

# SHADE SIZE:

H: 6 1/2" Dia: 3 1/2"

#### SWITCH:

On/Off Rocker Switch at Base

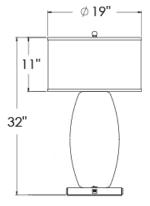
#### LAMPING

(1) GU24 Base Socket, for LED A Style Bulb or Self-Ballasted CFL









DIMENSIONS:

H: 32" Dia: 19"

FINISH SHOWN:

BS Brushed Stainless Steel

SHADE MATERIAL SHOWN:

Canvas White Linen

SHADE SIZE:

H: 11" Dia: 19"

SWITCH:

On/Off Rocker Switch

ADDITIONAL FEATURES:

1 USB Port

2 Convenience Outlets

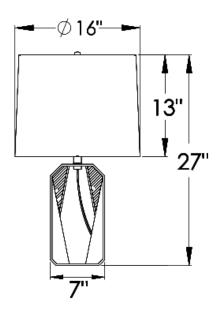
LAMPING:

(2) Medium Base Socket, for LED A Style









### DIMENSIONS:

H: 27" Dia: 16"

# FINISH SHOWN:

Powder Coated Tiger Drylac

# SHADE MATERIAL SHOWN:

Hardback CD Ivory with an Opal Matte Acrylic Top Diffuser

### SHADE SIZE:

H: 13" Dia: 16"

#### SWITCH:

On/Off Micro Rocker Switch

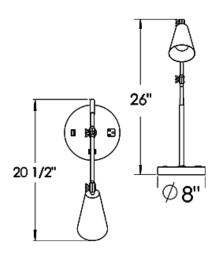
#### LAMPING:

(2) Medium Base Socket, for LED A Style Bulb or Self-Ballasted CFL









### DIMENSIONS:

H: 26" D: 20 1/2" W: 8"

# FINISH SHOWN:

PDMB Powder Coated Matte Black

PB Polished Brass

### SHADE MATERIAL SHOWN:

PDMB Powder Coated Matte Black

### SWITCH:

On/Off Rocker Switch at Base

#### ADDITIONAL FEATURES:

1 Convenience Outlet

1 USB Port

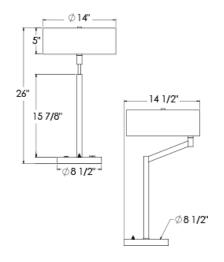
### LAMPING:

(1) Medium Base Socket, for LED A Style Bulb or Self-Ballasted CFL









### DIMENSIONS:

H: 26" D: 14 1/2" W: 14"

# FINISH SHOWN:

 $\boldsymbol{BZ} \; Bronze$ 

#### SHADE MATERIAL SHOWN:

CD Ivory with an Opal Matte Acrylic Top Diffuser

# SHADE SIZE:

H: 5" Dia: 14"

#### SWITCH:

3-Way Rocker Switch

# ADDITIONAL FEATURES:

1 USB Port

1 Convenience Outlet

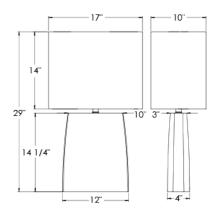
#### LAMPING:

(2) Medium Base Socket, for LED A Style









### DIMENSIONS:

H: 29" D: 10" W: 17"

# FINISH SHOWN:

PN Polished Nickel

**HBG** Hand Blown Glass

# SHADE MATERIAL SHOWN:

Off White Shantung Linen

### SHADE SIZE:

H: 14" D: 10" W: 17"

#### SWITCH:

Rotary Dimmer at Socket

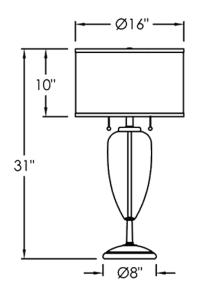
# LAMPING:

(1) Medium Base Socket, for LED A Style









### DIMENSIONS:

H: 31" Dia: 16"

# FINISH SHOWN:

PN Polished Nickel

CG Clear Glass

# SHADE MATERIAL SHOWN:

Red Shirred Linen

SHADE SIZE:

H: 10" Dia: 16"

SWITCH:

2 On/Off Pull Switch at Socket

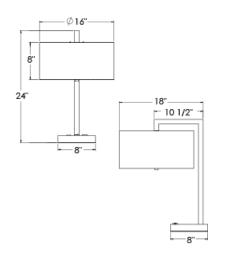
# LAMPING:

(2) Medium Base Socket, for LED A Style Bulb or Self-Ballasted CFL









# DIMENSIONS:

H: 24" D: 18" W: 16"

FINISH SHOWN:

SN Satin Nickel

# SHADE MATERIAL SHOWN:

Linda Black Linen with an Opal Matte Acrylic Top and

Bottom Diffuser

### SHADE SIZE:

H: 8" Dia: 16"

SWITCH:

On/Off Rocker Switch

#### ADDITIONAL FEATURES:

1 Convenience Outlet

1 USB Port

#### LAMPING:

(2) Medium Base Socket, for LED A Style



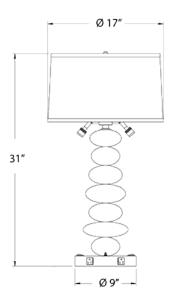




# Scott

# **MODEL 4815**





### DIMENSIONS:

H: 31" Dia: 17"

#### FINISH SHOWN:

PC Polished Chrome

#### Amber Glass

SHADE MATERIAL SHOWN:

CD Ivory Linen with an Opal Matte Acrylic Top

Diffuser

### SHADE SIZE:

H: 10" Dia: 17"

#### SWITCH:

On/Off Push Button

2 Black Rockers for 3w LED Reading Lights

# ADDITIONAL FEATURES:

2 Convenience Outlets

#### LAMPING:

(2) Medium Base Socket, for LED A Style

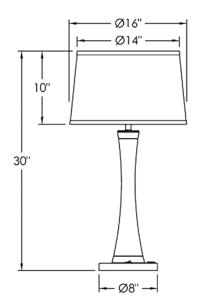












### DIMENSIONS:

H: 30" Dia: 16"

# FINISH SHOWN:

**BCH** Brushed Chrome with Translucent Blue Resin

#### ALSO AVAILABLE IN:

Translucent Lime Resin

### SHADE MATERIAL SHOWN:

CD Ivory Linen

SHADE SIZE:

H: 10" Dia: 16"

#### SWITCH:

On/Off Rocker Switch at Base

#### ADDITIONAL FEATURES:

1 Convenience Outlet

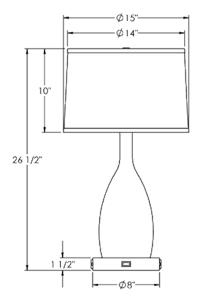
#### LAMPING:

(1) Medium Base Socket, for LED A Style









### DIMENSIONS:

H: 26 1/2" Dia: 15"

FINISH SHOWN:

PN Polished Nickel

Translucent Amber Resin

### SHADE MATERIAL SHOWN:

Linda Cream Linen

SHADE SIZE:

H: 10" Dia: 15"

SWITCH:

On/Off Rocker Switch at Base

# ADDITIONAL FEATURES:

2 Convenience Outlets

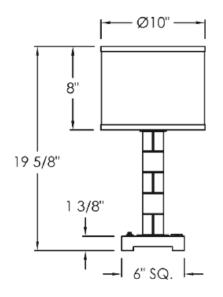
### LAMPING:

(2) GU24 Base Socket, for LED A Style Bulb or Self-Ballasted CFL









### DIMENSIONS:

H: 19 5/8" Dia: 10"

#### FINISH SHOWN:

PN Polished Nickel

IL Ivory Leather

# SHADE MATERIAL SHOWN:

CD Ivory Silk

SHADE SIZE:

H: 8" Dia: 10"

SWITCH:

On/Off Rocker Switch at Base

# ADDITIONAL FEATURES:

1 Convenience Outlet

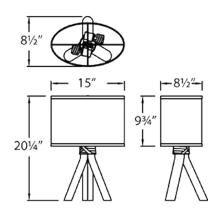
### LAMPING:

(1) Medium Base Socket, for LED A Style Bulb or Self-Ballasted CFL









#### DIMENSIONS:

H: 20 1/4" D: 8 1/2" W: 15"

#### FINISH SHOWN:

Shantung White Leather Wrap

#### SHADE MATERIAL SHOWN:

CD Ivory Linen with an Opal Matte Acrylic Top Diffuser

#### SHADE SIZE:

H: 9 3/4" D: 8 1/2" W: 15"

#### SWITCH:

On/Off Switch at Socket

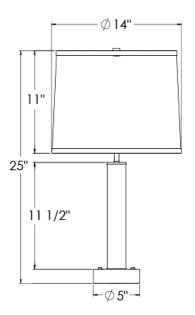
#### LAMPING:



# Scott

### MODEL 4827-Mod





#### DIMENSIONS:

H: 25" Dia: 14"

#### FINISH SHOWN:

BS Blackened Steel

Custom Light Bronze

C34 Bronze

#### SHADE MATERIAL SHOWN:

Hardback Canvas White Linen with an Opal Matte Acrylic Top Diffuser

#### SHADE SIZE:

H: 11" Dia: 14"

### SWITCH:

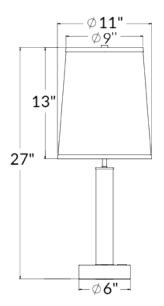
2 black Rockers

#### LAMPING:









#### DIMENSIONS:

H: 27" Dia: 11"

#### FINISH SHOWN:

ANTB Antique Brass

Leather Wrap

#### SHADE MATERIAL SHOWN:

Hardback Ivory Silk

SHADE SIZE:

H: 13" Dia: 11"

SWITCH:

3-Way Rocker Switch

#### ADDITIONAL FEATURES:

1 Convenience Outlet

1 USB Port

#### LAMPING:

(2) Medium Base Socket, for LED A Style

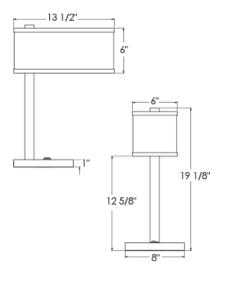
Bulb or Self-Ballasted CFL



## Scott

### MODEL 4834-M1





#### DIMENSIONS:

H: 19 1/8" D: 8" W: 13 1/2"

#### FINISH SHOWN:

SN Satin Nickel

#### SHADE MATERIAL SHOWN:

Opal Acrylic Diffuser

CD Ivory Linen

SHADE SIZE:

H: 6" D: 13 1/2" W: 6"

SWITCH:

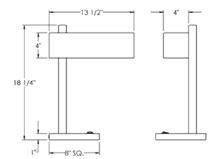
Round On/Off Rocker Switch

#### LAMPING:









#### DIMENSIONS:

H: 18 1/4" D: 6" W: 13 1/2"

#### FINISH SHOWN:

SN Satin Nickel

#### SHADE MATERIAL SHOWN:

CD Ivory Linen

SHADE SIZE:

H: 4" D: 4" W: 13 1/2"

SWITCH:

On/Off Rocker Switch at Base

#### ADDITIONAL FEATURES:

1 Convenience Outlet

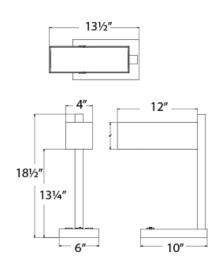
1 USB Port

#### LAMPING:









#### DIMENSIONS:

H: 18 1/2" D: 6" W: 13 1/2"

#### FINISH SHOWN:

SN Satin Nickel

#### SHADE MATERIAL SHOWN:

CD Ivory Linen with an Opal Matte Acrylic Top Diffuser

#### SHADE SIZE:

H: 4" D: 4" W: 12"

#### SWITCH:

On/Off Rocker Switch at Base

#### ADDITIONAL FEATURES:

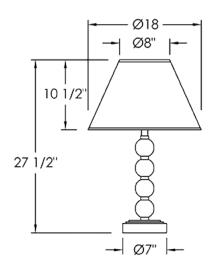
2 Convenience Outlets

#### LAMPING:









#### DIMENSIONS:

H: 27 1/2" Dia: 18"

#### FINISH SHOWN:

PN Polished Nickel

CB Crystal Ball

#### SHADE MATERIAL SHOWN:

White Silk

#### SHADE SIZE:

H: 10 1/2" Dia: 18"

#### SWITCH:

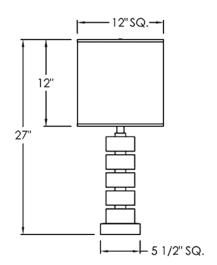
On/Off Rocker Switch at Base

#### LAMPING:









#### DIMENSIONS:

H: 27" D: 12" W: 12"

#### FINISH SHOWN:

SN Satin Nickel

#### SHADE MATERIAL SHOWN:

Hardback Brown Silk

SHADE SIZE:

H: 12" D: 12" W: 12"

SWITCH:

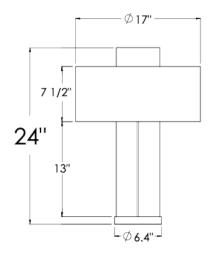
On/Off Rocker Switch at Base

#### LAMPING:









#### DIMENSIONS:

H: 24" Dia: 17"

#### FINISH SHOWN:

Powder Coated Tiger Drylac

Glass Column

SC Satin Chrome

#### SHADE MATERIAL SHOWN:

Linda Black Linen

SWITCH:

Dimmer on Cord

#### LAMPING:

(1) Medium Base Socket, for LED A Style

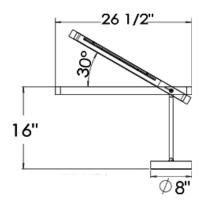
Bulb or Self-Ballasted CFL











#### DIMENSIONS:

H: 16" D: 26 1/2" W: 8"

#### FINISH SHOWN:

SN Satin Nickel

#### SWITCH:

Rotary Dimmer at Base

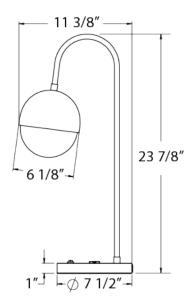
#### LAMPING:

**L9-30K** 9 Watts, 3000K LED









#### DIMENSIONS:

H: 23 7/8" D: 11 3/8" W: 7 1/2"

FINISH SHOWN:

SB Satin Brass

#### SHADE MATERIAL SHOWN:

Opal Matte Glass

#### SHADE SIZE:

H: 6 1/8" Dia: 6 1/8"

#### SWITCH:

On/Off Rocker Switch at Base

#### ADDITIONAL FEATURES:

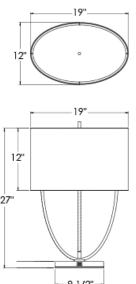
2 Convenience Outlets

#### LAMPING:









#### DIMENSIONS:

H: 27" D: 12" W: 19"

#### FINISH SHOWN:

Custom Pewter Finish

Tortoise Shell Lacquer

#### SHADE MATERIAL SHOWN:

Brussels White Linen

SHADE SIZE:

H: 12" D: 12" W: 19"

#### SWITCH:

On/Off Rocker Switch at Base

#### LAMPING:

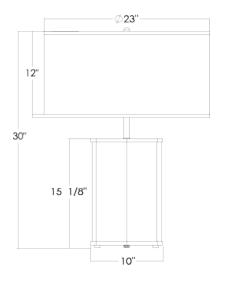
(2) Medium Base Socket, for LED A Style

Bulb or Self-Ballasted CFL









#### DIMENSIONS:

H: 30" Dia: 23"

FINISH SHOWN:

SB Satin Brass

WCA White Cast Alabaster

#### SHADE MATERIAL SHOWN:

Canvas White Linen

SHADE SIZE:

H: 12" Dia: 23"

SWITCH:

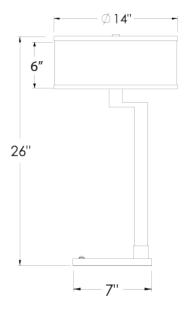
3-Way Rocker Switch

#### LAMPING:









#### DIMENSIONS:

H: 26" Dia: 14"

#### FINISH SHOWN:

PDBZ Powder Coated Bronze

#### SHADE MATERIAL SHOWN:

CD Ivory Linen with an Opal Matte Acrylic Top and

Bottom Diffuser

W/ Self Fold Edge Top & Bottom

SHADE SIZE:

H: 6" Dia: 14"

SWITCH:


On/Off Rocker Switch at Base

#### LAMPING:









#### DIMENSIONS:

H: 13 1/2" D: 5" W: 56 3/4"

#### FINISH SHOWN:

Gunmetal

Medium Cherry Wood

Ash Wood

#### SHADE MATERIAL SHOWN:

Shantung White SHADE SIZE:

H: 6 1/2" D: 5" W: 54 1/4"

SWITCH:

On/Off Rocker Switch

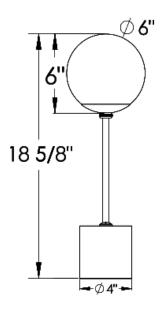
#### LAMPING:





## MODEL 4863-M1





#### DIMENSIONS:

H: 18 5/8" Dia: 6"

FINISH SHOWN:

Gunmetal

#### SHADE MATERIAL SHOWN:

Opal Matte Acrylic

#### SWITCH:

On/Off Rocker Switch

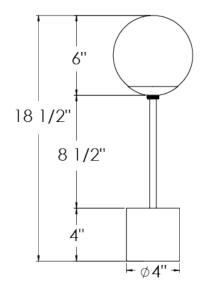
#### LAMPING:

(1) E-12 Socket for Candelabra Base









DIMENSIONS:

H: 18 1/2" Dia: 6"

FINISH SHOWN:

Gunmetal

DW Dark Walnut

SHADE MATERIAL SHOWN:

Opal Matte Glass

SHADE SIZE:

H: 6" Dia: 6"

SWITCH:

In-Line Switch

LAMPING:

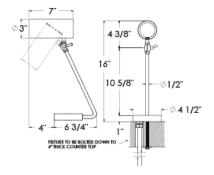
(1) CB60 60 Watt Candelabra Base











#### DIMENSIONS:

H: 16 " D: 7 " W: 10 3/4 "

#### FINISH SHOWN:

BB Brushed Brass

#### SHADE MATERIAL SHOWN:

BB Brushed Brass

#### SHADE SIZE:

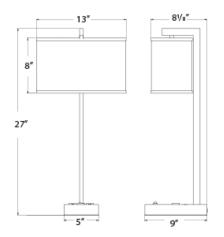
H: 7 " Dia: 3"

#### LAMPING:









DIMENSIONS:

H: 27" D: 9" W: 13"

FINISH SHOWN:

BN Brushed Nickel

SHADE MATERIAL SHOWN:

Canvas White Linen SHADE SIZE:

H: 8" D: 6" W: 13"

SWITCH:

On/Off Rocker Switch at Base

ADDITIONAL FEATURES:

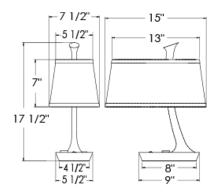
2 Convenience Outlets

LAMPING:



### MODEL 4868-M1





#### DIMENSIONS:

H: 17 1/2" D: 15" W: 7 1/2"

#### FINISH SHOWN:

Statuary Bronze

#### SHADE MATERIAL SHOWN:

Brussels Cream Linen

SHADE SIZE:

H: 7" D: 15" W: 7 1/2"

#### SWITCH:

On/Off Rocker Switch at Base

#### ADDITIONAL FEATURES:

1 Convenience Outlet

1 USB Port

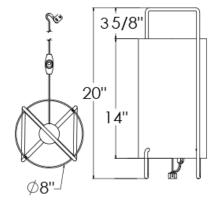
#### LAMPING:











#### DIMENSIONS:

H: 20" Dia: 8"

FINISH SHOWN:

PC Polished Chrome

#### SHADE MATERIAL SHOWN:

Opal Matte Acrylic

#### SHADE SIZE:

H: 14" Dia: 8"

#### SWITCH:

In-Line Switch

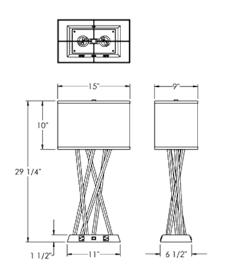
#### LAMPING:



### MODEL 4872-2







#### DIMENSIONS:

H: 29 1/4" D: 9" W: 15"

#### FINISH SHOWN:

SN Satin Nickel

#### SHADE MATERIAL SHOWN:

Sandstone White Linen SHADE SIZE:

H: 10" D: 9" W: 15"

SWITCH:

On/Off Rocker Switch at Base

#### ADDITIONAL FEATURES:

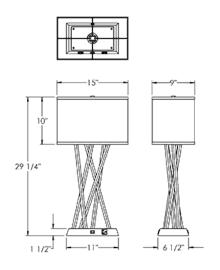
2 Convenience Outlets

#### LAMPING:









#### DIMENSIONS:

H: 29 1/4" D: 9" W: 15"

#### FINISH SHOWN:

SN Satin Nickel

#### SHADE MATERIAL SHOWN:

White Sandstone Linen

SHADE SIZE:

H: 10" D: 9" W: 15"

#### SWITCH:

On/Off Rocker Switch at Base

#### ADDITIONAL FEATURES:

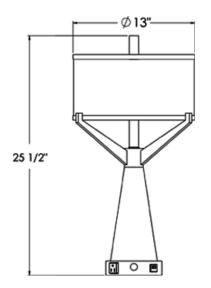
1 Convenience Outlet

#### LAMPING:









#### DIMENSIONS:

H: 25 1/2" Dia: 13"

#### FINISH SHOWN:

PDMB Powder Coated Matte Black

#### SHADE MATERIAL SHOWN:

Beige Linen

SHADE SIZE:

H: 7" Dia: 13"

SWITCH:

Rotary Dimmer at Base

#### ADDITIONAL FEATURES:

1 Convenience Outlet

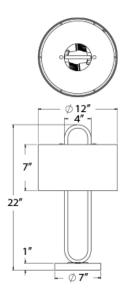
1 USB Port

#### LAMPING:









#### DIMENSIONS:

H: 22" Dia: 12"

FINISH SHOWN:

PN Polished Nickel

#### SHADE MATERIAL SHOWN:

Shantung White with an Opal Matte Acrylic Top Diffuser

#### SHADE SIZE:

H: 7" Dia: 12"

#### SWITCH:

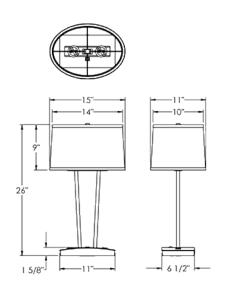
3 Way Rocker at Base

#### LAMPING:









#### DIMENSIONS:

H: 26" D: 11" W: 15"

#### FINISH SHOWN:

SN Satin Nickel

#### SHADE MATERIAL SHOWN:

Laura White Linen

SHADE SIZE:

H: 9" D: 11" W: 15"

#### SWITCH:

3 Way Rocker at Base

#### ADDITIONAL FEATURES:

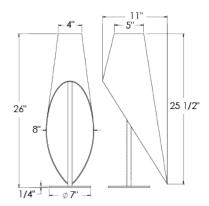
2 Convenience Outlets

#### LAMPING:









#### DIMENSIONS:

H: 26" D: 11" W: 8"

#### FINISH SHOWN:

PDBL Powder Coated Black

#### SHADE MATERIAL SHOWN:

PDBL Powder Coated Black

Sahara Gold

SHADE SIZE:

H: 25 1/2" D: 11" W: 8"

#### SWITCH:

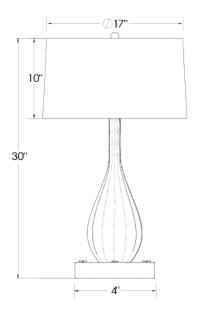
Rotary Dimmer Switch at Socket

#### LAMPING:









#### DIMENSIONS:

H: 30" Dia: 17"

#### FINISH SHOWN:

HBA Hand Blown Amethyst Colored Glass

PC Polished Chrome

#### SHADE MATERIAL SHOWN:

Laura White Linen

SHADE SIZE:

H: 10" Dia: 17"

#### SWITCH:

3 Way Rocker at Base

#### ADDITIONAL FEATURES:

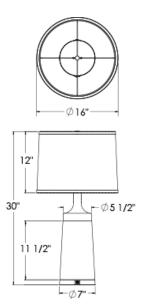
2 Convenience Outlets

#### LAMPING:









#### DIMENSIONS:

H: 30" Dia: 16"

#### FINISH SHOWN:

AGB Aged Brass

Powder Coated Gloss Black

#### SHADE MATERIAL SHOWN:

Shantung White

SHADE SIZE:

H: 12" Dia: 16"

SWITCH:

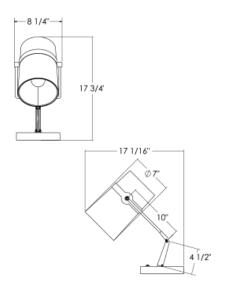
On/Off Rocker Switch

#### LAMPING:









#### DIMENSIONS:

H: 17 3/4" D: 17 1/16" W: 8 1/4"

FINISH SHOWN:

SBZ Satin Bronze

#### SHADE MATERIAL SHOWN:

White Burlap Linen SHADE SIZE:

H: 10" Dia: 7"

SWITCH:

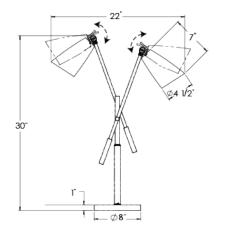
On/Off Rocker Switch

#### LAMPING:









#### DIMENSIONS:

H: 30" D: 8" W: 22"

#### FINISH SHOWN:

PDBL Powder Coated Black

PC Polished Chrome

#### SHADE SIZE:

H: 7" Dia: 4 1/2"

#### SWITCH:

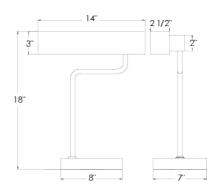
On/Off Rocker Switch at Base

#### LAMPING









#### DIMENSIONS:

H: 18" D: 7" W: 14"

FINISH SHOWN:

BN Brushed Nickel

#### SHADE MATERIAL SHOWN:

Linen Acrylic

#### SHADE SIZE:

H: 3" D: 2 1/2" W: 14"

SWITCH:

On/Off Rocker Switch at Base

#### ADDITIONAL FEATURES:

1 USB Port

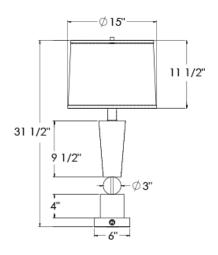
#### LAMPING:

(1) **8T5** 8 Watt Mini Bi-Pin, T-5









#### DIMENSIONS:

H: 31 1/2" Dia: 15"

#### FINISH SHOWN:

BCH Brushed Chrome

Matte White Acrylic

Clear Acrylic

#### SHADE MATERIAL SHOWN:

Canvas White Linen

SHADE SIZE:

H: 11 1/2" Dia: 15"

#### ADDITIONAL FEATURES:

Round On/Off Rocker Switch

#### LAMPING:

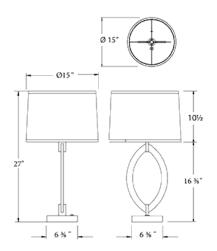
(1) Medium Base Socket, for LED A Style

Bulb or Self-Ballasted CFL









#### DIMENSIONS:

H: 27" Dia: 15"

FINISH SHOWN:

SN Satin Nickel

#### SHADE MATERIAL SHOWN:

White Sandstone Linen

SHADE SIZE:

H: 10 1/2" Dia: 15"

SWITCH:

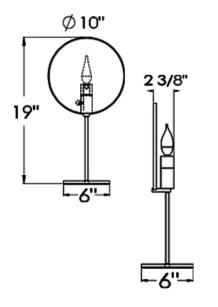
On/Off Rocker Switch at Base

#### LAMPING:









#### DIMENSIONS:

H: 19" D: 6" W: 10"

#### FINISH SHOWN:

Polished Stainless Steel

#### SHADE MATERIAL SHOWN:

Bronze Acrylic Shade SWITCH:

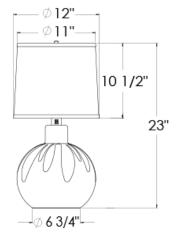
Rotary Dimmer Switch at Socket

#### LAMPING:

(1) - E-12 Socket for Candelabra Base







#### DIMENSIONS:

H: 23" Dia: 12"

#### FINISH SHOWN:

Gloss Black with Gold Accents Ceramic Body

PB Polished Brass

#### SHADE MATERIAL SHOWN:

Huggy White

SHADE SIZE:

H: 10 1/2" Dia: 12"

SWITCH:

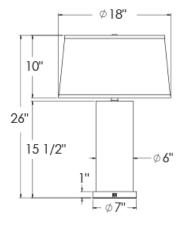
On/Off Rocker Switch Below Socket

#### LAMPING:









DIMENSIONS:

H: 26 " Dia: 18 "

FINISH SHOWN:

SN Satin Nickel

SHADE MATERIAL SHOWN:

Huggy White

SHADE SIZE:

H: 10 " Dia: 18 "

SWITCH:

On/Off Micro Rocker Switch

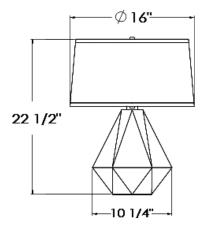
LAMPING:

(1) Medium Base Socket, for LED A Style Bulb or Self-Ballasted CFL









#### DIMENSIONS:

H: 22 1/2" D: 8 7/8" W: 10 1/4"

# FINISH SHOWN:

PC Polished Chrome

Custom Matte White

#### SHADE MATERIAL SHOWN:

Hardback Canvas White Linen

SHADE SIZE:

H: 9 3/4" Dia: 16"

#### SWITCH:

On/Off Rocker Switch

# LAMPING:

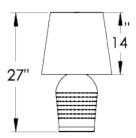
(1) Medium Base Socket, for LED A Style











## DIMENSIONS:

H: 27" Dia: 16"

# FINISH SHOWN:

Statuary Bronze

#### SHADE MATERIAL SHOWN:

Brussels White Linen SHADE SIZE:

H: 14" Dia: 12"

# SWITCH:

Rotary Dimmer Switch at Socket

#### LAMPING:

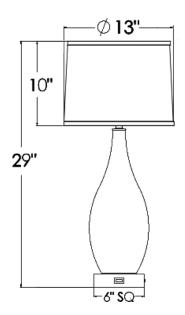
(1) Medium Base Socket, for 26 Watt Self-Ballasted Quad Tube Compact Fluorescent or T

Type LED









#### DIMENSIONS:

H: 29" D: 6" W: 6"

FINISH SHOWN:

#### Sand Drift Ceramic

# SHADE MATERIAL SHOWN:

Burlap Linen

SHADE SIZE:

H: 10" Dia: 13"

SWITCH:

On/Off Rocker Switch

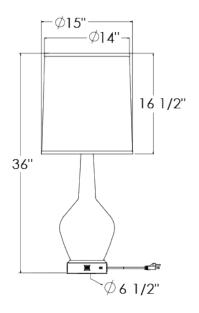
#### LAMPING:

(1) GU24 Base Socket, for LED A Style Bulb or Self-Ballasted CFL









#### DIMENSIONS:

H: 36" Dia: 15"

FINISH SHOWN:

OGC Orange Glossy Ceramic

PN Polished Nickel

#### SHADE MATERIAL SHOWN:

Oyster Linen

SHADE SIZE:

H: 16 1/2" Dia: 15"

SWITCH:

3-Way Rocker Switch

# ADDITIONAL FEATURES:

1 USB Port

2 Convenience Outlets

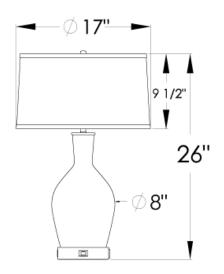
#### LAMPING:

(2) Medium Base Socket, for LED A Style









#### DIMENSIONS:

H: 26" Dia: 17"

FINISH SHOWN:

ANTB Antique Brass

Ceramic Body

#### SHADE MATERIAL SHOWN:

Linda Cream Linen

SHADE SIZE:

H: 9 1/2" Dia: 17"

SWITCH:

On/Off Rocker Switch at Base

1 Convenience Outlet

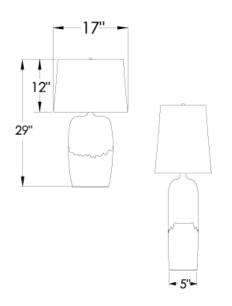
#### LAMPING:

(1) GU24 Base Socket, for LED A Style Bulb or Self-Ballasted CFL









DIMENSIONS:

H: 29" D: 5" W: 17"

FINISH SHOWN:

Wh Powder Coated White

SHADE MATERIAL SHOWN:

Brussels White Linen

SHADE SIZE:

H: 12" Dia: 17"

SWITCH:

3-Way On/Off Turn Knob at Socket

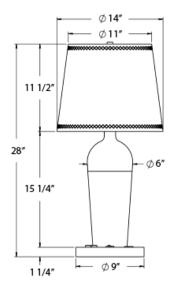
LAMPING:

(1) Medium Base Socket, for LED A Style Bulb or Self-Ballasted CFL









#### DIMENSIONS:

H: 28" Dia: 14"

# FINISH SHOWN:

Two Tone Ceramic

MWWMedium Walnut Wood

# SHADE MATERIAL SHOWN:

Brussels White Linen with Stitched Detail with an Opal Matte Acrylic Top Diffuser

#### SHADE SIZE:

H: 11 /2" Dia: 14"

# SWITCH:

On/Off Rocker Switch at Base

# LAMPING:

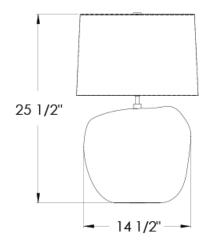
(1) GU24 Base Socket, for LED A Style Bulb or Self-Ballasted CFL











#### DIMENSIONS:

H: 25 1/2" D: 7 3/4" W: 14 1/2"

# FINISH SHOWN:

ANTB Antique Brass

Ceramic Body with Decorative Texture and Metallic Black Finish

# SHADE MATERIAL SHOWN:

ANTB Antique Brass

#### SHADE SIZE:

H: 11" Dia: 16 1/2"

#### SWITCH:

Full Range Dimmer

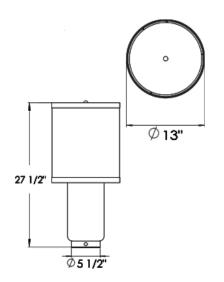
#### LAMPING:

(1) Medium Base Socket, for LED A Style









#### DIMENSIONS:

H: 27 1/2" Dia: 13"

# FINISH SHOWN:

Metallic Bronze Ceramic Body

**ORBZ** Oil Rubbed Bronze

# SHADE MATERIAL SHOWN:

Hardback Shantung White

SHADE SIZE:

H: 15 1/4" Dia: 13"

#### SWITCH:

On/Off Rotary Switch on Base

# LAMPING:

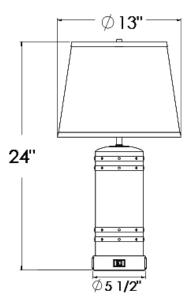
(1) Medium Base Socket, for LED A Style Bulb or Self-Ballasted CFL











#### DIMENSIONS:

H: 24" Dia: 5 1/2"

#### FINISH SHOWN:

Powder Coated Egrette White

BZ Bronze

#### SHADE MATERIAL SHOWN:

Hardback Canvas White Linen

SHADE SIZE:

H: 10" Dia: 13"

SWITCH:

On/Off Rocker Switch

# ADDITIONAL FEATURES:

2 Convenience Outlets

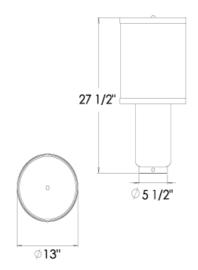
#### LAMPING:

(1) Medium Base Socket, for LED A Style Bulb or Self-Ballasted CFL









#### DIMENSIONS:

H: 27 1/2" Dia: 13"

# FINISH SHOWN:

Textured Gold Leaf Ceramic Body

**BB** Brushed Brass

# SHADE MATERIAL SHOWN:

Hardback Shantung White with an Opal Matte Acrylic Top Diffuser

#### SHADE SIZE:

H: 15 1/4" Dia: 13"

# SWITCH:

3-Way Rotary Switch

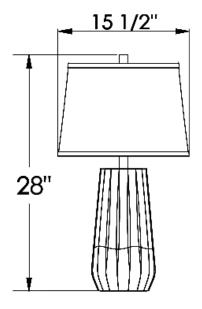
#### LAMPING:

(1) Medium Base Socket, for LED A Style Bulb or Self-Ballasted CFL









#### DIMENSIONS:

H: 28" D: 9 1/2" W: 15 1/2"

# FINISH SHOWN:

ORBZ Oil Rubbed Bronze

Ceramic Body

# SHADE MATERIAL SHOWN:

Hardback CD Ivory

SHADE SIZE:

H: 11" D: 9 1/2" W: 15 1/2"

#### SWITCH:

2 On/Off Rocker Switches

# LAMPING:

(2) GU24 Base Socket, for LED A Style Bulb

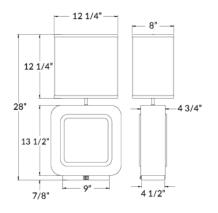
or Self-Ballasted CFL











#### DIMENSIONS:

H: 28" D: 8" W: 13 1/2"

# FINISH SHOWN:

PC Polished Chrome

IC Ivory Ceramic

# SHADE MATERIAL SHOWN:

CD Ivory Linen SHADE SIZE:

H: 12 1/4" D: 8" W: 12 1/4"

SWITCH:

On/Off Rocker Switch at Base

# LAMPING:

(1) Medium Base Socket, for LED A Style

