
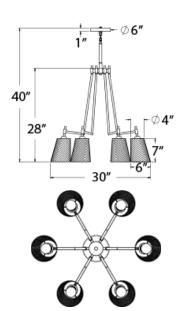
PENDANTS









DIMENSIONS: H: 40 " D: 30 " W: 30 "

FINISH SHOWN: ANTB Antique Brass PDMB Powder Coated Matte Black

SHADE MATERIAL SHOWN:

Perforated Metal SHADE SIZE: H: 7" Dia: 6"

LAMPING:

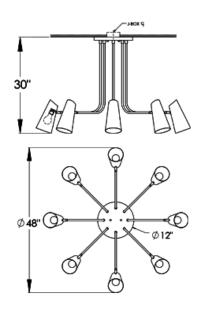
(6) Medium Base Socket, for LED A Style Bulb or Self-Ballasted CFL





MODEL 1003-8





DIMENSIONS: H: 30" Dia: 48" FINISH SHOWN: Matte Black

SHADE MATERIAL SHOWN: Matte Black ANTB Antique Brass

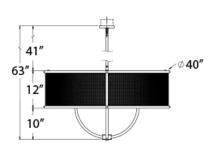
LAMPING:

(8) **Medium** Base Socket, for LED A Style Bulb or Self-Ballasted CFL









DIMENSIONS: H: 63" Dia: 40" FINISH SHOWN: PDBZ Powder Coated Bronze

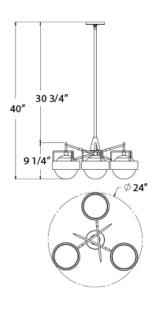
SHADE MATERIAL SHOWN:





MODEL 1856-3






DIMENSIONS: H: 40" Dia: 24" FINISH SHOWN: **BB** Brushed Brass

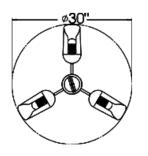
SHADE MATERIAL SHOWN:

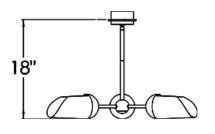
Frosted Glass LAMPING: (3) E-12 Socket for Candelabra Base











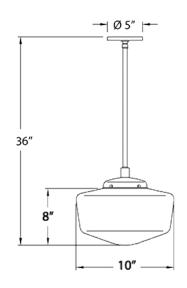
DIMENSIONS: H: 18" Dia: 30" FINISH SHOWN: **BB** Brushed Brass

SHADE MATERIAL SHOWN: Opal Matte Acrylic Diffuser









DIMENSIONS: H: 36" Dia: 10" FINISH SHOWN: ANTB Antique Brass

ALSO AVAILABLE IN:

PC Polished Chrome PN Polished Nickel SC Satin Chrome

SHADE MATERIAL SHOWN:

Opal Matte Glass

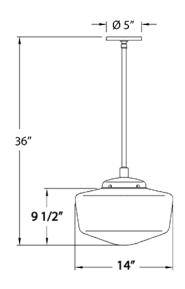
LAMPING:

C26T 26 Watt Self-Ballasted Quad Tube
 Compact Fluorescent 4 Pin Electronic, GX24Q-3 Base
 C42T 42 Watt Triple Tube Compact
 Fluorescent 4 Pin Electronic, GX24Q-4 Base
 Medium Base Socket, for LED A Style
 Bulb or Self-Ballasted CFL









DIMENSIONS: H: 36" Dia: 14" FINISH SHOWN: ANTB Antique Brass

ALSO AVAILABLE IN:

PC Polished Chrome PN Polished Nickel SC Satin Chrome

SHADE MATERIAL SHOWN:

Opal Matte Glass

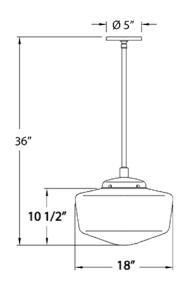
LAMPING:

C26T 26 Watt Self-Ballasted Quad Tube
 Compact Fluorescent 4 Pin Electronic, GX24Q-3 Base
 C42T 42 Watt Triple Tube Compact
 Fluorescent 4 Pin Electronic, GX24Q-4 Base
 Medium Base Socket, for LED A Style
 Bulb or Self-Ballasted CFL









DIMENSIONS: H: 36" Dia: 18" FINISH SHOWN:

ANTB Antique Brass

ALSO AVAILABLE IN:

PC Polished Chrome PN Polished Nickel SC Satin Chrome

SHADE MATERIAL SHOWN:

Opal Matte Glass

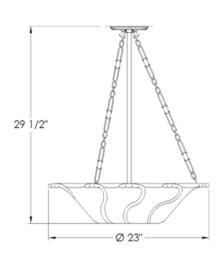
LAMPING:

C26T 26 Watt Self-Ballasted Quad Tube
 Compact Fluorescent 4 Pin Electronic, GX24Q-3 Base
 C42T 42 Watt Triple Tube Compact
 Fluorescent 4 Pin Electronic, GX24Q-4 Base
 Medium Base Socket, for LED A Style
 Bulb or Self-Ballasted CFL










DIMENSIONS: H: 29 1/2" Dia: 23" FINISH SHOWN: ANTB Antique Brass

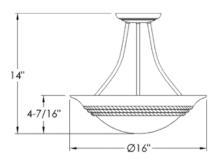
SHADE MATERIAL SHOWN:

Hand Formed Piastra Glass
LAMPING:
(2) C13E 13 Watt Quad Tube Compact
Fluorescent 4 Pin Electronic, G24Q-1 Base
(3) Medium Base Socket, for LED A Style
Bulb or Self-Ballasted CFL









DIMENSIONS: H: 14" Dia: 16" FINISH SHOWN: **RN** Rusty Nail

SHADE MATERIAL SHOWN: Opal Matte Glass

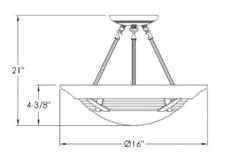
LAMPING:

(2) C13E 13 Watt Quad Tube Compact
Fluorescent 4 Pin Electronic, G24Q-1 Base
(3) Medium Base Socket, for LED A Style
Bulb or Self-Ballasted CFL









DIMENSIONS: H: 33 1/2" Dia: 30 1/2" FINISH SHOWN: SN Satin Nickel PB Polished Brass

SHADE MATERIAL SHOWN: Opal Matte Glass

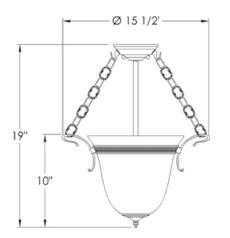
LAMPING:

(2) C13E 13 Watt Quad Tube Compact
Fluorescent 4 Pin Electronic, G24Q-1 Base
(3) Medium Base Socket, for LED A Style
Bulb or Self-Ballasted CFL









DIMENSIONS:

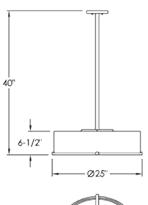
H: 19" Dia: 15 1/2"

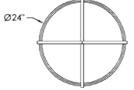
FINISH SHOWN: ORBZ Oil Rubbed Bronze

SHADE MATERIAL SHOWN:









DIMENSIONS: H: 40" Dia: 25"

FINISH SHOWN:

PC Polished Chrome

SHADE MATERIAL SHOWN:

Textured Splash Acrylic LAMPING: (3) Medium Base Socket, for LED A Style

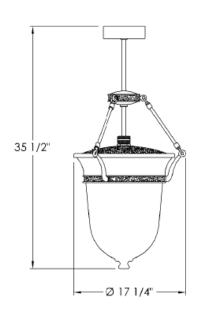
Bulb or Self-Ballasted CFL

(3) GU24 Base Socket, for LED A Style Bulb or Self-Ballasted CFL









DIMENSIONS: H: 35 1/2" Dia: 17 1/4" FINISH SHOWN: **BZ** Bronze

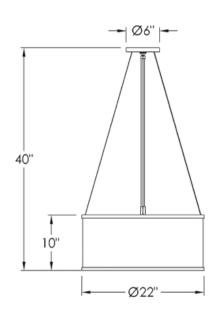
SHADE MATERIAL SHOWN:

Seedy Glass LAMPING: (2) Medium Base Socket, for LED A Style Bulb or Self-Ballasted CFL









DIMENSIONS: H: 40" Dia: 22" FINISH SHOWN: PC Polished Chrome

SHADE MATERIAL SHOWN:

Perforated Metal with an Opal Matte Acrylic Backing and Bottom Diffuser

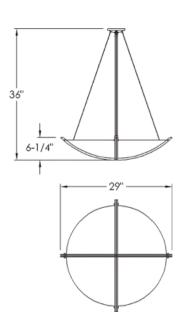
LAMPING:

(4) C13E 13 Watt Quad Tube Compact
Fluorescent 4 Pin Electronic, G24Q-1 Base
(4) C26E 26 Watt Quad Tube Compact
Fluorescent 4 Pin Electronic, G24Q-3 Base
(3) Medium Base Socket, for LED A Style
Bulb or Self-Ballasted CFL









DIMENSIONS: H: 36" Dia: 29" FINISH SHOWN: PC Polished Chrome

SHADE MATERIAL SHOWN: Opal Matte Acrylic

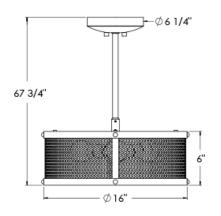
LAMPING:

(4) C13E 13 Watt Quad Tube Compact
Fluorescent 4 Pin Electronic, G24Q-1 Base
(4) C26E 26 Watt Quad Tube Compact
Fluorescent 4 Pin Electronic, G24Q-3 Base
(3) Medium Base Socket, for LED A Style
Bulb or Self-Ballasted CFL









DIMENSIONS: H: 67 3/4" Dia: 16" FINISH SHOWN: BZ Bronze

SHADE MATERIAL SHOWN:

Metal SHADE SIZE: H: 6" Dia: 16"

LAMPING:

(3) Medium Base Socket, for LED A Style Bulb or Self-Ballasted CFL









DIMENSIONS: H: 30" Dia: 15" FINISH SHOWN: PDBL Powder Coated Black

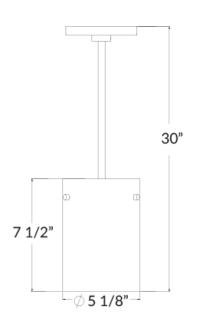
SHADE MATERIAL SHOWN: Opal Matte Glass

LAMPING: (1) GU24 Base Socket, for LED A Style Bulb or Self-Ballasted CFL









DIMENSIONS: H: 30" Dia: 5 1/8" FINISH SHOWN: PC Polished Chrome

SHADE MATERIAL SHOWN: Opal Matte Acrylic

LAMPING:

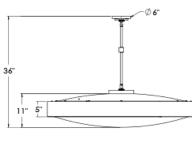
 GU24 Base Socket, for LED A Style Bulb or Self-Ballasted CFL
 Medium Base Socket, for LED A Style

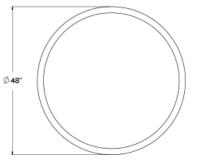
Bulb or Self-Ballasted CFL











DIMENSIONS: H: 36" Dia: 48" FINISH SHOWN: PDMB Powder Coated Matte Black

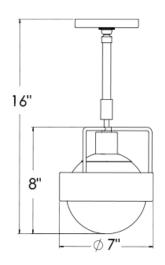
SHADE MATERIAL SHOWN: Opal Matte Acrylic

LAMPING: (6) GU24 Base Socket, for LED A Style Bulb or Self-Ballasted CFL









DIMENSIONS:

H: 16" Dia: 7" FINISH SHOWN: ORBZ Oil Rubbed Bronze PDMB Powder Coated Matte Black


SHADE MATERIAL SHOWN: Opal Matte Glass

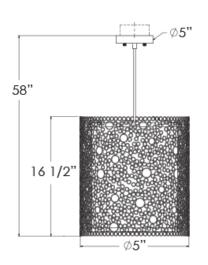
LAMPING:

(1) **Medium** Base Socket, for LED A Style Bulb or Self-Ballasted CFL









DIMENSIONS:

H: 35" Dia: 15" FINISH SHOWN:

PDBL Powder Coated Black

SHADE MATERIAL SHOWN:


Canvas White Linen LAMPING: (1) D Medium Base Socket, for LED A Style

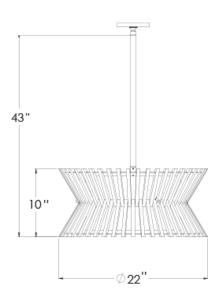
Bulb or Self-Ballasted CFL

(1) GU24 Base Socket, for LED A Style Bulb or Self-Ballasted CFL









DIMENSIONS: H: 43" Dia: 22" FINISH SHOWN: AP Antique Pewter WW Walnut Wood

SHADE MATERIAL SHOWN:

CD Ivory Linen with an Opal Matte Acrylic Bottom Diffuser

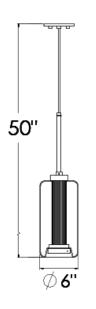
LAMPING:

(3) Medium Base Socket, for LED A Style
Bulb or Self-Ballasted CFL
(3) GU24 Base Socket, for LED A Style Bulb or Self-Ballasted CFL









DIMENSIONS: H: 50" Dia: 6" FINISH SHOWN: ANTB Antique Brass

SHADE MATERIAL SHOWN: CG Clear Glass

LAMPING:

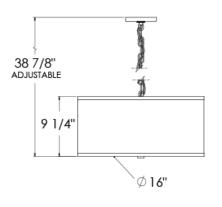
L14.5-35K 14.5 Watts, 3000K LED





MODEL 2413-16





DIMENSIONS: H: 38 7/8" Dia: 16 " FINISH SHOWN:

Vintage Brass

SHADE MATERIAL SHOWN:

Black Parchment with Gold Antiquing with an Opal Matte Acrylic Bottom Diffuser

SHADE SIZE:

H: 9 1/4 " Dia: 16 "

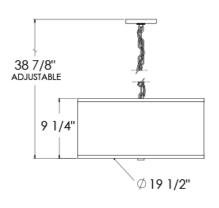
LAMPING:

(3) GU24 Base Socket, for LED A Style Bulb or Self-Ballasted CFL









DIMENSIONS: H: 38 7/8 " Dia: 19 1/2"

FINISH SHOWN: Vintage Brass

SHADE MATERIAL SHOWN:

Black Parchment with Gold Antiquing with an Opal Matte Acrylic Bottom Diffuser

SHADE SIZE:

H: 9 1/4 " Dia: 19 1/2"

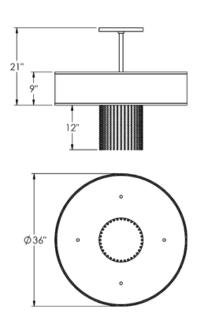
LAMPING:

(3) GU24 Base Socket, for LED A Style Bulb or Self-Ballasted CFL









DIMENSIONS: H: 9" Dia: 36" FINISH SHOWN: SDB Standard Bronze SN Satin Nickel

SHADE MATERIAL SHOWN:

CD Ivory Linen with an Opal Matte Acrylic Bottom Diffuser

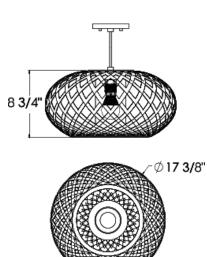
SHADE SIZE:

H: 9" Dia: 36"
LAMPING:
(6) D Medium Base Socket, for LED A Style
Bulb or Self-Ballasted CFL









DIMENSIONS: H: 8 3/4" Dia: 17 3/8" FINISH SHOWN: PDBW Powder Coated Bengal White CWF Custom Wood Finish

SHADE MATERIAL SHOWN:

Opal Matte Glass Woven Rattan Band

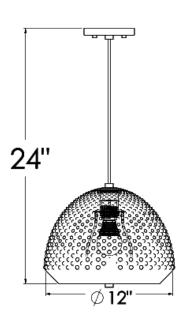
LAMPING:

(1) **Medium** Base Socket, for LED A Style Bulb or Self-Ballasted CFL









DIMENSIONS:

H: 24" Dia: 12"

FINISH SHOWN:

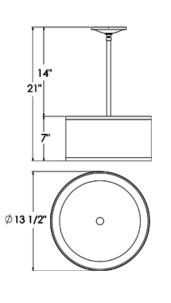
Powder Coated Bengal White SHADE MATERIAL SHOWN: Opal Matte Glass with an Opal Matte Acrylic Bottom Diffuser

LAMPING:









DIMENSIONS: H: 21" Dia: 13 1/2" FINISH SHOWN: **PN** Polished Nickel

SHADE MATERIAL SHOWN:

Black Leatherete Shade with Gold Interior with an Opal Matte Acrylic Bottom Diffuser

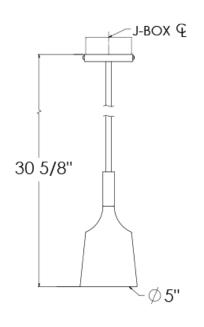
LAMPING:

(2) GU24 Base Socket, for 18 Watt Quad CFL









DIMENSIONS:

H: 30 5/8" Dia: 5"

FINISH SHOWN:

PDBL Powder Coated Black
PDMW Powder Coated Matte White

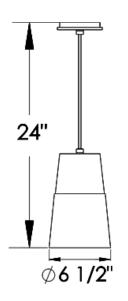
SHADE MATERIAL SHOWN:

Spun Metal Shade LAMPING: (1) GU24 Base Socket, for LED A Style Bulb or Self-Ballasted CFL









DIMENSIONS: H: 24" Dia: 6 1/2" FINISH SHOWN: BS Brushed Stainless Steel

SHADE MATERIAL SHOWN: Faux Wood Medium Walnut Opal Matte Glass

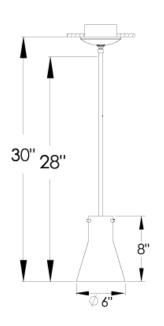
SHADE SIZE:

H: 5 3/4" Dia: 6 1/2"
LAMPING:
(1) D Medium Base Socket, for LED A Style
Bulb or Self-Ballasted CFL









DIMENSIONS: H: 30" Dia: 6" FINISH SHOWN: ANTB Antique Brass

SHADE MATERIAL SHOWN: Smoke Glass Shade

SHADE SIZE:

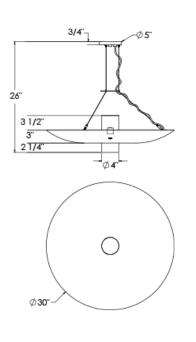
H: 8" Dia: 6"

LAMPING: (1) Medium Base Socket, for LED A Style Bulb or Self-Ballasted CFL









DIMENSIONS:

H: 26" Dia: 30" FINISH SHOWN: PDMB Powder Coated Matte Black

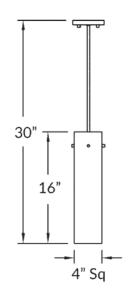
SHADE MATERIAL SHOWN: Metal ALSO AVAILABLE IN:

Opal Acrylic Diffuser









DIMENSIONS: H: 30" D: 4" W: 4" FINISH SHOWN: PC Polished Chrome

ALSO AVAILABLE IN:

SN Satin Nickel ANTB Antique Brass SDB Standard Bronze

SHADE MATERIAL SHOWN:

Opal Matte Glass

LAMPING:

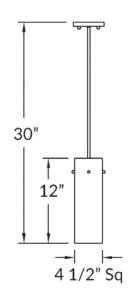
Medium Base Socket, for LED A Style
 Bulb or Self-Ballasted CFL
 GU24 Base Socket, for LED A Style Bulb

or Self-Ballasted CFL









DIMENSIONS: H: 30" D: 4 1/2" W: 4 1/2" FINISH SHOWN: PC Polished Chrome

ALSO AVAILABLE IN:

SN Satin Nickel ANTB Antique Brass SDB Standard Bronze

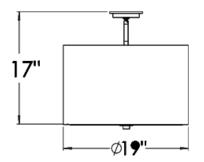
SHADE MATERIAL SHOWN:

Sienna Matte Glass LAMPING: (1) Medium Base Socket, for LED A Style Bulb or Self-Ballasted CFL (1) GU24 Base Socket, for LED A Style Bulb or Self-Ballasted CFL









DIMENSIONS: H: 17" Dia: 19" FINISH SHOWN: **BB** Brushed Brass

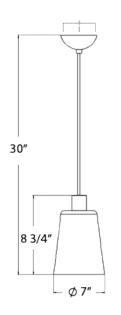
SHADE MATERIAL SHOWN:

Hardback Off White Shantung LAMPING: (3) Medium Base Socket, for LED A Style Bulb or Self-Ballasted CFL









DIMENSIONS: H: 30" Dia: 7" FINISH SHOWN: PC Polished Chrome

ALSO AVAILABLE IN:

SN Satin Nickel ANTB Antique Brass SDB Standard Bronze

SHADE MATERIAL SHOWN:

Opal Matte Glass

LAMPING:

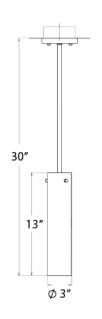
(1) Medium Base Socket, for LED A Style
 Bulb or Self-Ballasted CFL
 (1) GU24 Base Socket, for LED A Style Bulb

or Self-Ballasted CFL









DIMENSIONS: H: 30" Dia: 3" FINISH SHOWN: PC Polished Chrome

ALSO AVAILABLE IN:

SN Satin Nickel ANTB Antique Brass SDB Standard Bronze

SHADE MATERIAL SHOWN: Opal Matte Glass


LAMPING:

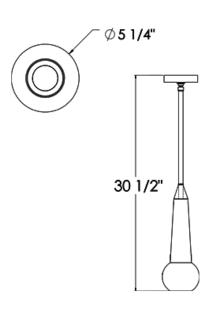
(1) Medium Base Socket, for LED A Style
 Bulb or Self-Ballasted CFL
 (1) GU24 Base Socket, for LED A Style Bulb

or Self-Ballasted CFL









DIMENSIONS: H: 30 1/2" Dia: 5 1/4" FINISH SHOWN: Satin Copper

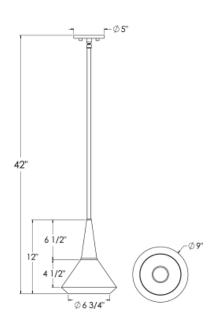
SHADE MATERIAL SHOWN:

Copper Glass Diffuser LAMPING: (1) GU10 Base 7 Watt LED









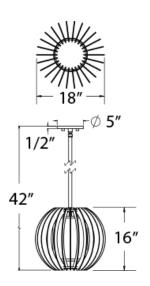
DIMENSIONS: H: 42" Dia: 9" FINISH SHOWN: **BZ** Bronze

SHADE SIZE:
H: 12" Dia: 9"
LAMPING:
(1) Medium Base Socket, for LED A Style
Bulb or Self-Ballasted CFL









DIMENSIONS: H: 42" Dia: 18" FINISH SHOWN: **BZ** Bronze

SHADE MATERIAL SHOWN: Ash Wood

Laura White Linen SHADE SIZE: H: 16" Dia: 18"

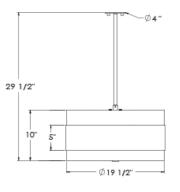
LAMPING:

(1) **Medium** Base Socket, for LED A Style Bulb or Self-Ballasted CFL











DIMENSIONS:

H: 29 1/2" Dia: 20" FINISH SHOWN: PDBL Powder Coated Black

SHADE MATERIAL SHOWN:

Opal Matte Acrylic Hardback Canvas White Linen SHADE SIZE: H: 10" Dia: 20"

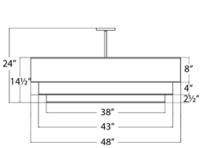
LAMPING:

(2) GU24 Base Socket, for LED A Style Bulb or Self-Ballasted CFL









DIMENSIONS: H: 24" Dia: 48" FINISH SHOWN: **BN** Brushed Nickel

SHADE MATERIAL SHOWN:

Anna Cream Silk SHADE SIZE: H: 14 1/2" Dia: 48"

LAMPING:

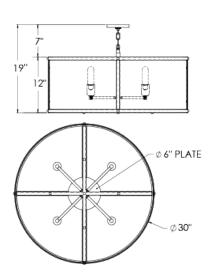
(5) GU24 Base Socket, for LED A Style Bulb or Self-Ballasted CFL

(5) Medium Base Socket, for LED A Style Bulb or Self-Ballasted CFL









DIMENSIONS:

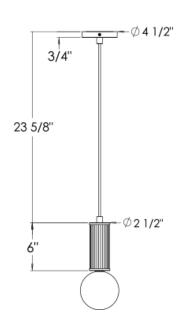
H: 19" Dia: 30 "

FINISH SHOWN: PDBZ Powder Coated Bronze

SHADE MATERIAL SHOWN:







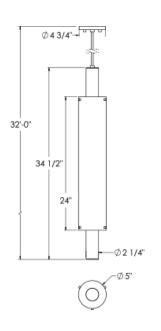
DIMENSIONS: H: 29 5/8" Dia: 4 1/2" FINISH SHOWN: SB Satin Brass Matte Black

LAMPING: (1) Medium Base Socket, for LED A Style Bulb or Self-Ballasted CFL









DIMENSIONS: H: 34 1/2" Dia: 5" FINISH SHOWN: SN Satin Nickel

SHADE MATERIAL SHOWN: Opal Matte Acrylic

SHADE SIZE:

H: 24" Dia: 5"

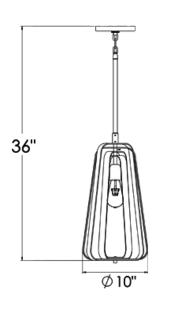
LAMPING:

L11-35K 11 Watts, 3500K LED









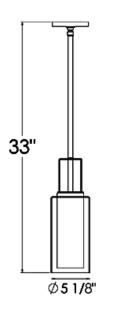
DIMENSIONS: H: 36" Dia: 10" FINISH SHOWN: SBZ Satin Bronze

LAMPING: (1) Medium Base Socket, for LED A Style Antique Bulb









DIMENSIONS: H: 33" Dia: 5 1/8" FINISH SHOWN: Matte Black

SHADE MATERIAL SHOWN:

Opal Matte Glass Inner Diffuser with Clear Outer Diffuser SHADE SIZE: H: 10" Dia: 5 1/8"

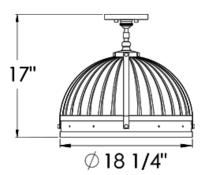
LAMPING:

(1) GU24 Base Socket, for LED A Style Bulb or Self-Ballasted CFL









DIMENSIONS: H: 17" Dia: 18 1/4" FINISH SHOWN: SBZ Satin Bronze

SHADE MATERIAL SHOWN: Frosted Ribbed Glass Acrylic Bottom Diffuser

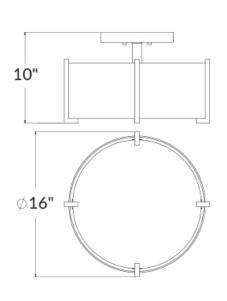
LAMPING:

(1) **Medium** Base Socket, for LED A Style Bulb or Self-Ballasted CFL









DIMENSIONS: H: 10" Dia: 16" FINISH SHOWN: SN Satin Nickel

ALSO AVAILABLE IN: SDB Standard Bronze

SHADE MATERIAL SHOWN: Linen Acrylic

LAMPING:

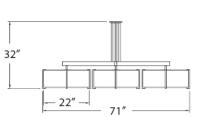
(2) C26E 26 Watt Quad Tube Compact
Fluorescent 4 Pin Electronic, G24Q-3 Base
(2) Medium Base Socket, for LED A Style
Bulb or Self-Ballasted CFL





MODEL 2719-4





DIMENSIONS: H: 32" D: 71" W: 71" FINISH SHOWN: SA Satin Aluminum

SHADE MATERIAL SHOWN:

Cherry Wood Acrylic with an Opal Matte Acrylic Bottom Diffuser

ALSO AVAILABLE IN:

Linen Acrylic Opal Matte Acrylic

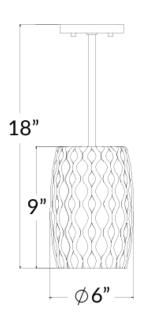
LAMPING:

(8) C26E 26 Watt Quad Tube Compact
Fluorescent 4 Pin Electronic, G24Q-3 Base
(8) Medium Base Socket, for LED A Style
Bulb or Self-Ballasted CFL









DIMENSIONS: H: 18" Dia: 6" FINISH SHOWN: PC Polished Chrome

ALSO AVAILABLE IN:

SN Satin Nickel ANTB Antique Brass SDB Standard Bronze

SHADE MATERIAL SHOWN:

Opal Matte Glass

LAMPING:

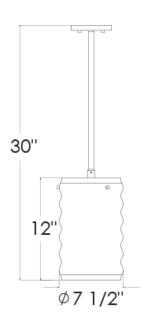
Medium Base Socket, for LED A Style
 Bulb or Self-Ballasted CFL
 GU24 Base Socket, for LED A Style Bulb

or Self-Ballasted CFL









DIMENSIONS: H: 30" Dia: 7 1/2" FINISH SHOWN: PC Polished Chrome

ALSO AVAILABLE IN:

SN Satin Nickel ANTB Antique Brass SDB Standard Bronze

SHADE MATERIAL SHOWN:

Opal Matte Glass


LAMPING:

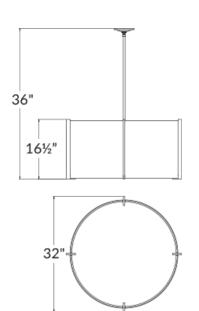
Medium Base Socket, for LED A Style
 Bulb or Self-Ballasted CFL
 GU24 Base Socket, for LED A Style Bulb

or Self-Ballasted CFL









DIMENSIONS: H: 36" Dia: 32" FINISH SHOWN: **BZ** Bronze

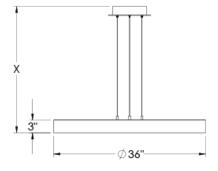
SHADE MATERIAL SHOWN:

Milan Quarry Acrylic LAMPING: (4) C26E 26 Watt Quad Tube Compact Fluorescent 4 Pin Electronic, G24Q-3 Base (4) Medium Base Socket, for LED A Style Bulb or Self-Ballasted CFL









DIMENSIONS: H: 3" Dia: 36" FINISH SHOWN: Wh Powder Coated White

SHADE MATERIAL SHOWN: Opal Matte Acrylic Diffuser

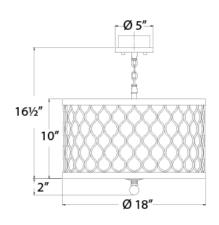
LAMPING:











DIMENSIONS: H: 18 1/2" Dia: 18" FINISH SHOWN: PN Polished Nickel

SHADE MATERIAL SHOWN: Linen Acrylic

LAMPING:

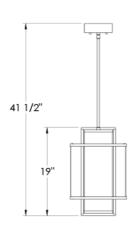
(3) GU24 Base Socket, for LED A Style Bulb or Self-Ballasted CFL
(3) Medium Base Socket, for LED A Style

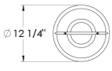
Bulb or Self-Ballasted CFL











DIMENSIONS: H: 41 1/2" Dia: 12 1/4" FINISH SHOWN: PDBZ Powder Coated Bronze

ALSO AVAILABLE IN:

PC Polished ChromeSN Satin NickelPB Polished Brass

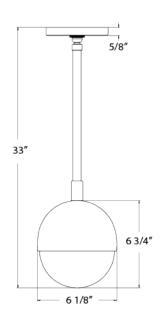
SHADE MATERIAL SHOWN:

Opal Matte Acrylic Inner Diffuser with Clear Opal Matte Acrylic Outer Diffuser LAMPING: (1) C42T 42 Watt Triple Tube Compact Fluorescent 4 Pin Electronic, GX24Q-4 Base (1) C26E 26 Watt Quad Tube Compact Fluorescent 4 Pin Electronic, G24Q-3 Base (1) Medium Base Socket, for LED A Style Bulb or Self-Ballasted CFL









DIMENSIONS: H: 33 " Dia: 6 1/8 " FINISH SHOWN: **SB** Satin Brass


SHADE MATERIAL SHOWN: Opal Matte Glass

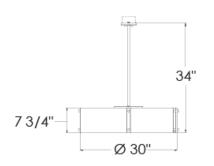
LAMPING:

(1) GU24 Base Socket, for LED A Style Bulb or Self-Ballasted CFL









DIMENSIONS: H: 34" Dia: 30" FINISH SHOWN: PC Polished Chrome

ALSO AVAILABLE IN:

SN Satin Nickel ANTB Antique Brass SDB Standard Bronze

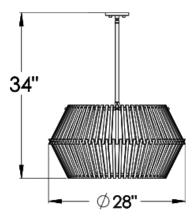
SHADE MATERIAL SHOWN:

Frosted Acrylic LAMPING: (4) Medium Base Socket, for LED A Style Bulb or Self-Ballasted CFL (4) GU24 Base Socket, for LED A Style Bulb or Self-Ballasted CFL









DIMENSIONS: H: 34" Dia: 28" FINISH SHOWN: BN Brushed Nickel WW Walnut Wood

SHADE MATERIAL SHOWN:

Laura White Linen with an Opal Matte Acrylic Bottom Diffuser

SHADE SIZE:

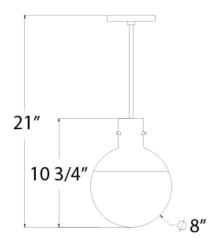
H: 15" Dia: 28" LAMPING:

L44-30K 44 Watts, 3000K LED









DIMENSIONS: H: 21" Dia: 8" FINISH SHOWN: PC Polished Chrome

ALSO AVAILABLE IN:

SN Satin Nickel ANTB Antique Brass SDB Standard Bronze

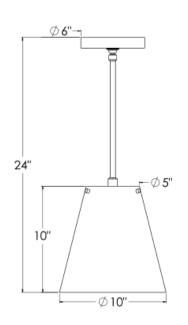
SHADE MATERIAL SHOWN:

Hand Blown Glass LAMPING: (1) B60 60 Watt Medium Base Torpedo









DIMENSIONS:

H: 24" Dia: 10" FINISH SHOWN: PDMB Powder Coated Matte Black Wh Powder Coated White

SHADE MATERIAL SHOWN: Opal Matte Acrylic

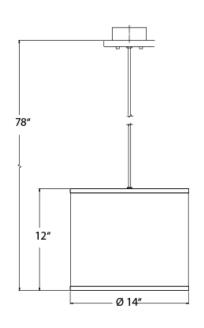
SHADE SIZE:

H: 10" Dia: 10" LAMPING: (1) GU24 Base Socket, for LED A Style Bulb or Self-Ballasted CFL









DIMENSIONS:

H: 78" Dia: 14"

FINISH SHOWN:

ORBZ Oil Rubbed Bronze

SHADE MATERIAL SHOWN:

Natural Linen with Black Trim SHADE SIZE: H: 12" Dia: 14"

LAMPING:

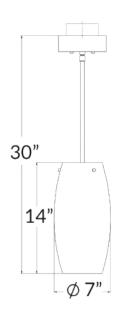
(1) GU24 Base Socket, for LED A Style Bulb or Self-Ballasted CFL

(1) **Medium** Base Socket, for LED A Style Bulb or Self-Ballasted CFL









DIMENSIONS: H: 30" Dia: 7" FINISH SHOWN: PC Polished Chrome

ALSO AVAILABLE IN:

SN Satin Nickel ANTB Antique Brass SDB Standard Bronze

SHADE MATERIAL SHOWN:

Opal Matte Glass

LAMPING:

(1) GU24 Base Socket, for LED A Style Bulb or Self-Ballasted CFL

(1) **Medium** Base Socket, for LED A Style Bulb or Self-Ballasted CFL

